Form 8858 July, 1922

LIST of PARTS



SINGER^{**} MACHINES Nos. 114-5 to 114-8

THE SINGER MANUFACTURING COMPANY

From the library of: Superior Sewing Machine & Supply LLC **A Trade Mark of THE SINGER MANUFACTURING COMPANY

INSTRUCTIONS FOR OILING

To ensure easy running and prevent unnecessary wear of the parts which are in movable contact, the machine requires oiling and when in continuous use, "TYPE B" or "TYPE D" OIL, sold by Singer Sewing Machine Company, should be applied at least twice each day to all oil holes marked "OIL", as instructed in Form 8428.

"TYPE D" OIL should be used when an oil is desired which will produce a minimum of stain on fabrics, even after a long period of storage.

> Copyright, U. S. A., 1917, 1920, 1921 and 1922, by The Singer Manufacturing Company All Rights Reserved for all Countries

INDEX

																				P	AGE
Аттасны	ENTS	AND .	Ac	CE	sse	DR	IES	;.	••		• •	•		•		 	•			• •	33
MACHINE	No.	114-5														 			•••	•	. 7
"	"	114-6																			19
"	"	114-7	·															 ••			20
"	"	114-8	. .									••				 •					33
NUMERIC/	L LI	ST OF	Р	AR	тs					•						 					39
Obsolete	Рав	атз																			37
PROTECTO	R									•								 			34
STAND									• •						•						35
STARTING	LEV	ER AN	D	Fo	ю	r 1	JIF	TE	R	F	A	RТ	s.								34
TABLE BI	ELT (CIDE.																 			36
THREAD U	UNWI	NDER.																			30

INSTRUCTIONS FOR ORDERING

In ordering from this list, use ONLY the part NUMBER in the FIRST column.

The number stamped on a Sewing Machine part is in every case the number of the single part only.

Every combination of parts sent out as such has its specific number, which, although not stamped on the parts, must be used when ordering the combination

Each number always indicates the SAME PART in whatever list it appears, or for whatever machine.

The letters after some of the numbers indicate the style of finish only, as follows:

- A. Hardened, Polished and Plated.
- B. Polished and Plated
- C. Hardened only.
- D. Polished only.
- E. Soft. not Polished.
- F. Hardened and Polished.

G.

H. Blued

J. Plated only.

K. Hardened and Plated.

- L. Brass or Gilt.
- M. Oxidized.
- P. Japanned.
- R. Parkerized.

These letters MUST BE USED when they appear in the list, and AFTER the number as in the list.

In this series

1 to 1500 and 50001 to 51500 are Screw Numbers.

1501 to 1800 are Nut Numbers.

1801 to 2000 are Roller Numbers.

2001 to 50000 and 52001 and upward are numbers of Machine Parts.

The figures in the second column refer only to the plates, illustrating the parts, and are NOT TO BE USED in ordering.

Parts marked with an asterisk (*) are furnished only when repairs are made at factory.

LIST OF PARTS COMPLETE

FOR

MACHINE No. 114-5

FOR SEWING TWO OR FOUR-HOLE BUTTONS ON SHIRTS, WAISTS AND UNDERWEAR. SMALL BUTTONS ONLY. MAKES TWO PARALLEL BARS IN FOUR-HOLE BUTTONS. MAKES FOURTEEN STITCHES, INCLUDING THE FASTEN-ING STITCH; FITTED WITH IMPROVED THREAD CON-TROLLING MECHANISM AND THREAD NIPPING DEVICE TO HOLD THE END OF THE THREAD UNTIL THE FIRST STITCH IS MADE.

NO. PLATE	NAME
*62295	Arm with 4449, 124606 and two 164E
16532 - 6976	" Dowel Pin
4448 6976	" Oil Tube, for intermediate bearing
56015 6976	""""""oiling 59705 and 59706
SS0E 6998	" Serew
59702 6975	" Shaft (horizontal)
17703 6981	" " " Bushing (back)
50333c 6998	""" " Ad-
	justing Screw
1520e 6994	Arm Shaft (horizontal) Bushing (back) Ad-
	justing Screw Nut
*4449	Arm Shaft (horizontal) Bushing (front)
59703 6976	" " Gear with two 1036c
1036c 6976	" " " Set Screw
59704 6976	" " (upright)
59705 6976	" " " Bushing (lower)
435c 7015	« « " " Set
	Screw
59706 6976	Arm Šhaft (upright) Bushing (upper)
448c 6992	" " " Set
	Screw
59707 6976	Arm Shaft (upright) Gear (lower) with two
	1253c
1253c 6976	Arm Shaft (upright) Gear (lower) Set
	Screw
59708 6976	Arm Shaft (upright) Gear (upper) with two
00100 0010	1253c
1253c 6976	Arm Shaft (upright) Gear (upper) SetScrew
124674 7020	" Side Cover

7

NO. PLATE	NAME
190d 6990	Arm Side Cover Screw
18498 6975	Belt Cover
59795 6977	" " Bracket with 184E and 59796
184e 6998	" " Screw Stud
59796 7019	" " " Stud
217д 6998	" " Screw
39222 6977	" Shifter
39223 6976	" " Clamp
1255d 6976	" " " Screw
39238 7017	Button Clamp (left) with 9311 and 17723
39239 7017	" " (right) with 9311 and 17723
63927 7017	" " Arm with 17714 and 63788.
17710 6978	" " Hinge Plate
1176j 6978	" " " " Screw
63788 7015	" " " Hook
1175J 6978	" " Hinge Screw
59710 6979	" " Lifter
176p 7009	" " " Screw
124677 7019	" " Locking Device Latch with
	704J
7041 7019	Button Clamp Locking Device Latch
	Clamping Screw
124678 7020	Button Clamp Locking Device Latch Shaft
124679 7019	" " " " " "
	Crank
124680 7019	Button Clamp Locking Device Latch Shaft
124000 1015	Crank Connection
1282c 7019	Button Clamp Locking Device Latch Shaft
12820 7019	Crank Connection Hinge Screw (lower).
1000 - 5010	
1282c 7019	Button Clamp Locking Device Latch Shaft
	Crank Connection Hinge Screw (upper).
2269 6994	Button Clamp Locking Device Latch Shaft
	Crank Pin
39241 6978	Button Clamp Pressure Spring
17713 6978	" " " Bracket
1177D 6978	Serew
17714 6978	" " Guide Block
1178J 6978	Screw
39242 6978	Spreader
17717 6979	""" Lever
50237к 6979	ringe ociew
1180J 6979	LOCKING
	Thumb Screw
17718 6979	Button Clamp Spreader Lever Locking
	Thumb Screw Washer
1182j 6978	Button Clamp Spreader Screw
17719 7019	" " Spring

From the library of: Superior Sewing Machine & Supply LLC

NO. F	PLATE	NAME
	7019	Button Clamp Spreader Spring Screw
17720	6979	" " Steady Pin
39244	7017	" " Spring (left) for flat buttons
39245	7017	" " (right) for flat but-
0.0240	1011	tons
39246	6978	Button Clamp Spring (left) for stud back
		buttons
39247	6978	Button Clamp Spring (right) for stud back
		buttons
229J	6978	Button Clamp Spring Screw
9311	7017	Steady I m
39248	6979	" " Stop with two 17720
11831	6979	" " Serew
17723	6979	" " Stud
63928	7018	Button Clamp (universal) complete, for 10
		to 50 line thin buttons, Nos. 1180,
		1181 _J , 1182 _J , 1183 _J , 17717 to 17719,
		39238, 39239, 39242, 39244 or 39246,
		39245 or 39247, 39248, 50237к, 63927
		and two each 229J and 1175J
*62180	'	Cloth Plate with 62181
*62181		" " Button Tray
62102	6980	" " Guide Block (left)
742F	6980	" " " Screw
1547d	6980	" " " " " Nut.
62103	6980	" " " " (right)
3021	6980	" " " " Rivet
190d	6990	" " Screw
62104	6980	" " Stop
26770	6980	" " " Rivet
62182	6975	Cloth Plate complete, Nos. 742F, 1547D,
		26770, 62102 to 62104, 62180 and two
		3021
*62177		Cylinder
62183	7020	" Bottom Cover
62108	6981	" End Cover
62184		" " 62108 with 1034D,
		62111 to 62113, 62183, 62185 and four
		1477D
62185	6980	Cylinder End Cover Bracket
62111	6980	" " " Hinge Pin
1477р	6980	Derew
62112	6980 *	ringe
	6980	Belew
62113	6980	opring
1034D	6980	Durew
62114	6980	" Top Cover

NO. PLATE	NAME
286d 6980	Cylinder Top Cover Thumb Screw
59711 6981	Face Plate
59712 —	Face Plate complete, Nos. 208D, 9544, 9545,
	59711 and two each 229p, 2107 and 9543
164р 6990	Face Plate Screw
2107 6980	" " Thread Guard
229р 6978	" " " Screw
9543 6980	" " " Nipper Disc
9544 6980	""" " " Cover
208d 6980	" " " Screw
9545 6980	""""Spring
62115 6982	Feed Across Connection Adjusting Stud
1649c 6982	
	Nut (left)
1650c 6982	Feed Across Connection Adjusting Stud
	Nut (right)
62116 6982	Feed Across Knuckle Joint
17728 6982	" " Connection
1184e 6982	""""Hinge
	Screw
59713 6984	Feed Across Lever with 1185c and 50150c.
17730 6982	" " Ball Stud
1185c 6982	" " " Set Screw
59714 ——	Feed Across Lever complete, Nos. 59713,
	59715 and 59721
59715 6983	Feed Across Lever Extension with 1952
70710 0000	and 51814
59716 6983	Feed Across Lever Extension Disengaging
59717 6983	Eccentric Feed Across Lever Extension Disengaging
99117 0983	
999p 6983	Eccentric Connection
999D 0989	Feed Across Lever Extension Disengaging Eccentric Connection Hinge Screw
59718 6983	Feed Across Lever Extension Disengaging
09110 0900	
193p 6983	Eccentric Connection Spring Feed Across Lever Extension Disengaging
1990 0999	Eccentric Connection Spring Screw
238p 6983	Feed Across Lever Extension Disengaging
2000 0900	Eccentric Connection Stop Screw
2273 6983	Feed Across Lever Extension Disengaging
2210 0900	Eccentric Pin
59719 6983	Eccentric Fill
09719 0989	Feed Across Lever Extension Disengaging Eccentric Shaft
59720 6983	
59720 6983	Feed Across Lever Extension Disengaging
0070 0000	Handle
2273 6983	Feed Across Lever Extension Disengaging
	Handle Pin

From the library of: Superior Sewing Machine & Supply LLC

NO. PLATE	NAME
51814 6983	Feed Across Lever Extension Guiding
	Roller and Screw Stud
59721 6983	Feed Across Lever Extension Hinge Pin
50150c 6991	
	Set Screw
59722 6984	Feed Across Lever Extension Position Arm
2022 6983	66 66 66 66 66 66
	Pin
59723 6983	Feed Across Lever Extension Position Arm
	Support
1404d 6983	Feed Across Lever Extension Position Arm
	Support Screw
9525 6983	Feed Across Lever Extension Position Arm
	Support Screw Washer
1952 6983	Feed Across Lever Extension Roller and
	Stud
430c 6994	Feed Across Lever Extension Stop Screw
1520 ± 6994	•••••••
	Nut.
59724 6987	Feed Across Lever Hinge Stud
160d 6998	
	Screw Feed Across Lever Plate with 17741
62118 6985	" " " " Cover
62119 6985	" " " Screw
1094F 6985 55300 6985	" " " Steady Pin
17733 6982	" " Socket Bearing
17734 6982	" " " " Block
17734 0982	(two pieces)
145F 6982	Feed Across Lever Socket Bearing Block
1406 0302	Set Screw
1528j 6982	Feed Across Lever Socket Bearing Block
10200 0002	Set Screw Nut
62120 6984	— • • • — • • • • • • • • • • • • • • • • • • •
1187E 6982	" " Adjusting Stud
1676c 6982	
17738 6982	66 66 66 66 66 66
	Washer
17739 6982	Feed Across Regulator Adjusting Stud
	Sleeve
1188d 6998	Feed Across Regulator Hinge Screw
62121 6985	" " Link
50324E 6985	" " " Screw Stud
1655E 6985	ee eé ee ee ee ee
	Nut
14017 6985	Feed Across Regulator Link Screw Stud
	Nut Washer

From the library of: Superior Sewing Machine & Supply LLC

NO. PLATE	NAME
17741 6985	Feed Across Regulator Link Stud
124644 7021	" Cam with two 1192c, three each 190p,
124044 7021	17874, 124616, 124622 and twelve 335j
18415 6987	Feed Cam Driving Worm with 1441c and
10410 0501	1442c
1440- 000-	
1442c 6987	Feed Cam Driving Worm Position Screw
1441c 6987 17797 6977	Set Screw
	Wheel with 453C
3012 7019	1 111
453c 6987	Det Delew
18384 7019	
1192c 6987	Set Screw
59728 6989	Shart
1653c 6999	" " Nut
62297 7023 194699 7099	Plate
124683 7023	for two-hole flat buttons
*18445 6989	Carrier Bar
62123	18445 with 934D,
	1094F, 1195E, 17743, 18368, 62118, 62119,
	two 55300 and four 17806
59730 6987	Feed Plate Carrier Bar Pivot Block
50306d 6987	""" " " " Screw.
18368 6987	""""Plate
934d 6987	""" " " Screw
1654c 7023	" " Nut
17806 7023	" " Position Stud
1195E 7023	" " Screw Stud
17742 6984	"Regulator with 1953
62117 6984	Bracket with 17732 and
***	three 160p
*17732	Feed Regulator Bracket Cap
160p 6998	" " " Screw
8589 7019	" " " Dowel Pin
1177d 6978	Serew
17744 6987	ringe otuu
17743 6987	r ust
1953 7019	" " Roller and Screw Stud with 1655c and 14017
1655c 6985	
10550 0985	Feed Regulator Roller and Screw Stud Nut
14017 6985	Feed Regulator Roller and Screw Stud Nut Washer
1190c 6987	Feed Regulator Stop Screw
17745 6987	
1191p 6987	" " Swivel " " Thumb Screw
59731 6990	Knife
62124 6975	" Bar with 62130 and two 3021
02124 0510	Dai with 02150 and two 5021

From the library of: Superior Sewing Machine & Supply LLC

NO. PLATE		NAM	1E
62125 6990	Knife Bar	Cap	
164p 6990	" "	" Screv	v
62126 6990	"		on with 17917
1900 6990	"	"	Screw
17915 6990	"	"	Slide Block
17917		"	" " 17915
17917	with 179	916	
17916 6990			on Slide Block Stud
59734 6990	" "	Driving	Lever with 223r and
59734 0990	59735	-	
1990- 6009			Lever Hinge Screw
	Knie Dar	"Driving i	" " " Nut.
1681c 6999		"	" Lock Stud
59735 6990		"	" " Screw.
223f 6990			Derew
62127 6990			
1235f 6990			rew
8734 7015		Retainir	ng Spring
62192 7015			Dracket
62128 6990			59739
62129 6990		··· Cap	vith 59739
691F 6990			Screw
59739 6990			Stud
62130 6990	**		ection
3021 6980	**	"	" Rivet
59739 6990	"	" Stud.	
236F 6990			
62298 7023	Looper w	ith 34418	
*59742	" C	ollar	
59743 6991	" I)riving Sh	aft
62131 6991	"	" "	Dusning
52045 6992	"		" " Packing (cot-
02010 0002	ton)		
1148c 7015	Looner I	Driving Sh	aft Bushing Set Screw
59745 6991	"	"	" Collar with two 465c
465c 6991	"	"	" " Set Screw
59746 6991	"		" Coupling with two
59740 0991	50150	3	
r01r0- 6001			haft Coupling Set Screw
50150c 6991 59707 6976	. rooper	رد ع <u>المانان</u> «	" Gear with two 1253c
00101	"	"	" " Cover
59747 6992	"	"	" " " Screw
190b 6990	"	"	" " Set Screw
1253c 6976	"	"	" Universal Joint
59748 6991			
50150c 6991			50150c and 59742
59749 6989	"		ar with two 465c
59745 6991	"		Set Screw
465c. 6991	••		Der Derew

NO. PL	ATE		NAME		
		r Shaft (with t	vo 50150c
50150c 69	-	44 Ghart	couping "		ew
)15 "	" 1	Poll with	two 69	4c
)91 "				with 59752
02132 08		+ 171			with 59752
*59752					Сар
171E 69	•			"	" Screw
)91 "	"	"	"	Stud (eccen-
02100 08					
1095f 69	91 Looper	: Shaft	Ball Co	nnection	n Stud Cap
	Scre	w			••••••
1259c 69					n Stud Set
624c 69	91 Looper	Shaft I	3all Set S	Screw	
62134 69	91 "	" S	lide Bloo		
62135 69	91 "	"	" "		
1186c 69	91 "	"	" "	"	Screw
34418 69	91 "	Washer	r .		•••••
62299 70	20 Needle	Bar wit	th 1072 _F .		
39203 69	92 "				•••••
377c 69	92 "	"	"		Hinge Screw
1518e 69	92 "	"	"	"	"""
	Nut				
2052 - 69	92 Needle	Bar Co	nnecting	Stud w	ith 155c
155c 69		"	"	" S	et Screw
59757 69	92 "	" Cra	ink Whe	eel witl	n 448c and
	1293	c			
1293c 69	92 Needle	Bar Cra	ank Whe	el Posit	ion Screw.
448c 69		" "			Screw
124603 70	19 "	" Th	read Ret		racket with
	460c				
460c 70	19 Needle	Bar Th	read Re	tainer	Bracket Set
42348 70	19 Needle	Bar Th	read Ret	ainer D	isc (inside).
10106 70					(outside)
10107 70	19 "	"			' Spring
93c 70	19 "		ic c		« «
	Screv	r			
124604 701					read Guide
124605 -	– Needle	Bar T	broad 1	linei II Potoinor	complete,
					48, 124603
	and 1	24604		U, 140	••••
62300 701					•••••
124601 701					
465c 699	-	"		i two 40 Screw.	
2273 698	1				
2273 098 59760 698	-	" r	'in	•••••	• • • • • • • • • • •
09700 098	טי	c n	mart	• • • • • • •	•••••

NO. PLATE	NAME
59761 6993	Needle Guard Shaft Collar with two 465c.
465c 6991	" " Set Screw
124602 7019	" " Crank with 51812 and
	two 465c
51812 6993	Needle Guard Shaft Crank Roller and Stud
465c 6991	" " " Set Screw
59763 6993	" " End Bearing
59764 6989	" " " " Bracket
2022 6983	
2022 0505	Dowel Pin
965p 6993	Needle Guard Shaft End Bearing Bracket
9000 0990	Screw
1480 6993	Needle Guard Shaft End Bearing Cap
1430H 0993	Screw
F0707 0000	Needle Guard Shaft Spring
59765 6993	" " " Collar with
59766 6993	624c
624c 6991	Needle Guard Shaft Spring Collar Set
	Screw
233d 6995	Needle Guard Shaft Spring Screw
1072f 6993	" Set Screw
2058 6989	Presser Bar
17841 6992	" " Collar with two 196F
196f 6992	" " " Set Screw
17842 6992	" " Guide Bracket with 453c
453c 6987	" " " Set Screw
124681 7020	" " Lifting Lever
124606 7020	" " " Bracket
164e 6990	" " " " Screw
1201p 7006	" " " Hinge Screw
17845 6984	""" Rod
17846 —	« « « " " Chain
8414 6989	" " Spring
17941 6977	Pulley (loose) 27/8 in. diam
17848 6977	" " Bushing
2269 6994	" " Position Pin
1202p 6998	" " Cap Screw
17942 6977	" (tight) 2 ⁷ / ₈ in. diam., with 2269
2022 6983	" " Pin
17955	Pulleys complete, Nos. 1202D, 1206C, 17848,
	17854, 17941 and 17942
17853 6994	Starting Lever.
1262c 6994	
1662c 6998	
17886 6984	" " Pitman
17854 6994	Stop Cam
	" " Interlocking Rod
17855 6994	Interiocking Rou

NO.	PLATE	NAME
62136	6977	Stop Cam Interlocking Rod Case with
		59771 and two 1930
62159	<u> </u>	Stop Cam Interlocking Rod Case 62136 with 1318p, 17855, 17863, 17864, 39222, 39223 and two 1255p
59769	6977	Stop Cam Interlocking Rod Case Bracket
62186		 Stop Cam Interlocking Rod Case Bracket complete, Nos. 1182E, 1196c, 1204E, 1254c, 1262c, 1508E, 1662c, 17853, 17859, 17861, 17862, 17872, 17873, 59769, 62159 and two S98D
62137	<u> </u>	Stop Cam Interlocking Rod Case Bracket 62186 with 39343, 39344 and two 11860
21828	6976	Stop Cam Interlocking Rod Case Bracket Dowel Pin
50372d	7015	Stop Cam Interlocking Rod Case Bracket Screw
1204e	6998	Stop Cam Interlocking Rod Case Hinge Screw
17859	6977	Stop Cam Interlocking Rod Case Socket Joint
898d	6998	Stop Cam Interlocking Rod Case Socket Joint Cap Screw
39343	6981	Stop Cam Interlocking Rod Case Spring (flat)
430c	6994	Stop Cam Interlocking Rod Case Spring Adjusting Screw
1520e	6994	Stop Cam Interlocking Rod Case Spring Adjusting Screw Nut.
39344	6994	Stop Cam Interlocking Rod Case Spring Bracket with 430c and 1520E
1186d	6991	Stop Cam Interlocking Rod Case Spring Bracket Screw
17861	6994	Stop Cam Interlocking Rod Case Stop Stud
1254c	6998	a a a a a a a a a a a a a a a a a a a
1508e	6999	Stop Cam Interlocking Rod Case Stop Stud Screw Bushing Lock Nut
17862	6994	Stop Cam Interlocking Rod Case Stop Stud Spring
59771	6994	Stop Cam Interlocking Rod Case Wearing Block
193d	6983	Stop Cam Interlocking Rod Case Wearing Block Screw
17863	6994	Stop Cam Interlocking Rod Spring
17864	6994	""" " Stop
1318d	6994	"""Screw


16

NO.	PLATE			NAME		
3012	7019	Stop Ca	m Fin			
1206c	6994					
2102	6995	Tension	Disc			
1560c	6995	"	Regulati	ing Thu	mb N	ut
50148c	6995	"	Screw St	tud		
42336	6995	"	Spring.			
13915	6995	"	" 1	Bushing		
10145	6995	"				
124609	7023	Thread	Controlle	er Sleev	e	
124607	7023	"	"	Sprin	g	
124608	7023	"	"	"	Colla	r with 1477F
1477F	6980	"	"	"	**	Set Screw
124610	7023	"	"	Stud	with	56549 and
	• • • • •	12463	1			
*124631		Thread	Controll	er Stud	Collar	
56549		"	"	"	"	Pin
457c	7023	"	"			rew
124611		Thread	Controll	er com	plete,	Nos. 124607
		to 12-	4610			
*124612		Thread		lower)		
*124613		"	"			Carrier with
		12461	9			
124614	7023	Thread	Nipper	lowe	er) B	ade Carrier
	•	12461	3 with 1			o 6037
665j	7023	Thread	Nipper			ade Carrier
		Cap S		• • • • • • •		
124615	7023	Thread	Nipper			lade Carrier
		Hing	e Stud			
6037	7023	Thread				Rivet
124616	7020	"	"	" (
3321		"	"			Screw
124653	7020	"	"	"	Conne	ction
124618	7023	"	"			Exten-
		sion.		• • • • • • • •		· · · · · · · · · · · · · · · · · · ·
991	c 7023	Thread	Nipper	(lower)	Conne	ection Exten-
206J	7024	Thread	Nipper	(lower)	Conn	ection Exten-
		sion 8	Screw	 .		
124619	7023	Thread	Nipper	(lower)	Conr	nection Hinge
		Stud				
124620	7020	Thread	Nipper	(lower)	Drivii	ng Arm
8554	7019	"		"	"	"Pin
124621	7020	""	"			with 237ĸ
124622	7020	**	"	"	"	Guide
335.	7023	**	"	"	"	" Screw.
8554	7019	**	"	"	"	Pin
237	к 7009	"	44	"	**	Set Screw

NO.	PLATE			NAME		
124623	7020	Throad	Vinno	r (lower)	Lov	er Shaft
*124682	7020	"		"	"	" Bracket
1124032 1177j	6978	Thread	Vinna	(lower)	Tovo	r Shaft Bracket
11775	0978					· · · · · · · · · · · · · · · · · · ·
1743d	6070					justing Thumb
17400	0979					
59773	6995					y
	6991	i meau "	. Appe		/ DOU	Set Screw
59774	6995	"	"	"		m with two
03114	0500	5015()c			
50150c	6001					Set Screw
2921	6995	1 meau 4	-vibbe	(upper)		
12162	6995	"	"	"	1)ISC "	Guide Pin
62169	6979	"	"	"	"	
		"	"	"		Spring
59775	6995	"	"	"		let
1527D		"	"	"		· Nut
59776	6995	"		"	Stuc	l with 13538
13538	6995 6995	"	"	"	"	Position Pin
13539		"	"	"	"	Roller
13540	6995	"	"	"	"	1º1n
2026	6995					Spring
59777		Thread	• •			tud complete,
						776
59778		Thread			er) (complete, Nos.
		15271	D, 17431	D, 2026,	59773	, 59775, 59777,
						•••••
124625		Thread "	Take-u			62172
42808	6979	"	"	Roller		
62171	6979				Cap	· · · · · · · · · · · · · · · · · · ·
	6979	"	"	"	"	Screw
62172	6979	"	"	"		
124626	7019	Thread			nplete	
						•••••
	6990	Thread	Take-u	ip Screw		• • • • • • • • • • • • • • • •
39452	6979	"	Wiper			
39453	6979	"	"	" Fi	nger.	
	6979	"	"	"	" 5	Screw
1207d	6979	"	"	"Н	inge S	Screw
59787	6979	"	"			
641c	6979	"	"	"	"	Set Screw.
39455	6979	"	"	" W	ire	
39456	6979	"	"	"	" Cl	amp
1302д	6979	"	"		"	" Screw
124627	7024	Throat	Plate w	ith 1240	615	
124628	7024	"	" N	Veedle G		
206р	7024	- 66	"	"		Serew
691f	6990	"	" S	crew		

From the library of: Superior Sewing Machine & Supply LLC

NO.	PLATE			N	AME						
17872	6994	Trip	Leve	er		 				 	
1196c			"		e Screw						
17873	6994	"	"	Sprin	g	 					
1182e	6978	"	"	"	Screw						
17874	6987	Trip	ping	Point							
190d	6990	"		" Sei	rew	 		 		 	



MACHINE No. 114-6

FOR SEWING TWO OR FOUR-HOLE BUTTONS ON SHIRTS, WAISTS AND UNDERWEAR. SMALL BUTTONS ONLY. MAKES TWO PARALLEL BARS IN FOUR-HOLE BUTTONS. MAKES TWENTY-ONE STITCHES, INCLUDING THE FAST-ENING STITCH; FITTED WITH IMPROVED THREAD CON-TROLLING MECHANISM AND THREAD NIPPING DEVICE TO HOLD THE END OF THE THREAD UNTIL THE FIRST STITCH IS MADE.


This Machine is the same as 114-5 with the following exceptions:

NO.	PLATE	NAME
124645	7021	Feed Cam with two each 190p, 1192c,
		17874, 124616, 124630 and ten 335 _J , in place of 124644
124630	7020	Thread Nipper (lower) Lever Guide, in place of 124622

19

LIST OF PARTS COMPLETE

FOR



MACHINE No. 114-7

FOR SEWING TWO OR FOUR-HOLE BUTTONS ON SHIRTS, WAISTS AND UNDERWEAR. SMALL BUTTONS ONLY. MAKES CROSS STITCHES IN FOUR-HOLE BUTTONS AND AND CAN BE ADJUSTED FOR TWO-HOLE AND BAR BUTTONS. MAKES FOURTEEN STITCHES, INCLUDING THE FASTENING STITCH; FITTED WITH IMPROVED THREAD CONTROLLING MECHANISM AND THREAD NIPPING DEVICE TO HOLD THE END OF THE THREAD UNTIL THE FIRST STITCH IS MADE.

NO.	PLATE				N	NAME
*62295		Arm	with	4449), 1:	124606 and two 164E
16532	6976	"	Dow	el Pi	n	
4448	6976	"	Oil 7	lube	for	r intermediate bearing
56015	6976	"		"	"	oiling 59705 and 59706.
880e	6998	"	Screw	v		
59702	6975	"	Shaf	t (ho	rizo	zontal)
17703	6981	"	"		"	
50333c	6998	"	"		"	" " Ad-
		jus	ting	Scre	w	

NO.	PLATE	NAME
1520e	6994	Arm Shaft (horizontal) Bushing (back)
		Adjusting Screw Nut
*4449		Arm Shaft (horizontal) Bushing (front)
59703	6976	" " Gear with two
		1036c
1036c	6976	Arm Shaft (horizontal) Gear Set Screw
59704	6976	"" (upright)
59705	6976	" " " Bushing (lower)
435c	7015	""" Set
		Screw
59706	6976	Arm Shaft (upright) Bushing (upper)
448c	6992	"""""Set
		Screw
59707	6976	Arm Shaft (upright) Gear (lower) with two
		1253c
1253c	6976	Arm Shaft (upright) Gear (lower) Set
		Screw
59708	6976	Arm Shaft (upright) Gear (upper) with
0.0100	0010	two 1253c
1253c	6076	Arm Shaft (upright) Gear (upper) Set
12000	0570	Screw
101671	7020	
124674	6990	Arm Side Cover
18498	6975	DUTEW
18498 59795	6977	Belt Cover " " Bracket with 184E and 59796
	6998	" " Serew Stud
59796	7019	" " " Stud
217p		" " Serew
39222	6977	" Shifter
39223	6976	" " Clamp
1255p		" " " Screw
39238	7017	Button Clamp (left) with 9311 and 17723
39239	7017	" (right) with 9311 and 17723
63927	7017	" " Arm with 17714 and 63788
17710	6978	" " " Hinge Plate
1176J	6978	" " " " Screw
63788	7015	" " " Hook
1175j	6978	" " Hinge Screw
59710	6979	" " Lifter
176d	7009	" " Screw
124677	7019	" " Locking Device Latch with
		704j
704j	7019	Button Clamp Locking Device Latch
	•	Clamping Screw
124678	7020	Button Clamp Locking Device Latch
		Shaft

NO.	PLATE	NAME
124679	7019	Button Clamp Locking Device Latch
121010		Shaft Crank
124680	7019	Button Clamp Locking Device Latch
		Shaft Crank Connection
1282c	7019	Button Clamp Locking Device Latch
		Shaft Crank Connection Hinge Screw
		(lower)
1282c	7019	Button Clamp Locking Device Latch Shaft
		Crank Connection Hinge Screw (upper)
2269	6994	Button Clamp Locking Device Latch Shaft
		Crank Pin
39241	6978	Button Clamp Pressure Spring
17713	6978	"""Bracket
1177d	6978	u u u u u
		Screw
17714	6978	Button Clamp Pressure Spring Guide Block
1178j	6978	" " " Screw
39242	6978	" · " Spreader
17717	6979	" " " Lever
50237ĸ	6979	" " " Hinge Screw
1180ј	6979	" " " Locking
χ.		Thumb Screw
17718	6979	Button Clamp Spreader Lever Locking
		Thumb Screw Washer
1182ј	6978	Button Clamp Spreader Screw
17719	7019	" " " Spring
1181j	7019	" " " Screw
17720	6979	" " Steady Pin
39244	7017	" " Spring (left) for flat buttons
39245	7017	" " (right) for flat but-
		tons
39246	6978	Button Clamp Spring (left) for stud back
		buttons
39247	6978	Button Clamp Spring (right) for stud back
		buttons
229j	6978	Button Clamp Spring Screw
9311	7017	" " Steady Pin
39248	6979	" " Stop with two 17720.:
1183j	6979	" " Screw
17723	6979	" " Stud
63928	7018	Button Clamp (universal) complete, for
		10 to 50 line thin buttons, Nos. 1180J
		1181, 1182, 1183, 17717 to 17719,
		39238, 39239, 39242, 39244 or 39246,
		39245 or 39247, 39248, 50237k, 63927
		and two each 229j and 1175j
*62101		Cloth Plate

From the library of: Superior Sewing Machine & Supply LLC

NO.	PLATE	NAME
62102	6980	Cloth Plate Guide Block (left)
•	6980	" " " Screw
1547p	6980	" " " " Nut
62103	6980	" " (right)
3021	6980	" " " " Rivet
190p	6990	" " Screw
62104	6980	" " Stop
26770	6980	" " " Rivet
62105	6975	Cloth Plate complete, Nos. 742F, 1547D,
		26770, 62101 to 62104 and two 3021
*62177		Cylinder
62183	7020	" Bottom Cover
62108	6981	" End Cover
62184		" " 62108 with 10340,
		62111 to 62113, 62183, 62185 and four
		1477d
62185	6980	Cylinder End Cover Bracket
62111	6980	" " " Hinge Pin,
1477d	6980	" " " Screw
62112	6980	""""Hinge
1477d	6980	" " Screw
62113	6980	" " Spring
1034d	6980	""" " Screw
62114	6980	" Top Cover
286d	6980	" " " Thumb Screw
59711	6981	Face Plate
59712		Face Plate complete, Nos. 2080, 9544, 9545,
		59711 and two each 229p, 2107 and 9543
	6990	Face Plate Screw
	6980	Face Plate Thread Guard
229d		Bulew
9543	6980	Nipper Disc.
9544	6980	Cover
208d		DUIEW
9545	6980	opring
62115	6982	Feed Across Connection Adjusting Stud
1649c	6982	Nut (left)
1650c	6982	Feed Across Connection Adjusting Stud Nut (right)
62116	6982	Feed Across Knuckle Joint
17728	6982	""""Connection
1184e	6982	" " Hinge
		Screw
59713	6984	Feed Across Lever with 1185c and 50150c.
17730	6982	""" Ball Stud
1185c	6982	" " " Set Screw

23

NO.	PLATE	NAME
59714		Feed Across Lever complete, Nos. 59713,
		59715 and 59721
59715	6983	Feed Across Lever Extension with 1952 and 51814
59716	6983	Feed Across Lever Extension Disengaging
59717	6983	Eccentric Feed Across Lever Extension Disengaging
000-	6983	Eccentric Connection Feed Across Lever Extension Disengaging
999D	0983	Eccentric Connection Hinge Screw
59718	6983	Feed Across Lever Extension Disengaging
		Eccentric Connection Spring
193d	6983	Feed Across Lever Extension Disengaging
		Eccentric Connection Spring Screw
238d	6983	Feed Across Lever Extension Disengaging
		Eccentric Connection Stop Screw
2273	6983	Feed Across Lever Extension Disengaging
	0000	Eccentric Pin
59719	6983	Feed Across Lever Extension Disengaging
59720	6983	Eccentric Shaft Feed Across Lever Extension Disengaging
09120	0900	Handle
2273	6983	Feed Across Lever Extension Disengaging
2210	0000	Handle Pin.
51814	6983	Feed Across Lever Extension Guiding
		Roller and Screw Stud.
59721	6983	Feed Across Lever Extension Hinge Pin
50150c	6991	
		Set Screw
124689	7025	Feed Across Lever Extension Position
0000	0000	Arm
2022	6983	Feed Across Lever Extension Position Arm Pin
59723	6983	Feed Across Lever Extension Position
00120	0000	Arm Support
1404p	6983	Feed Across Lever Extension Position
		Arm Support Screw.
9525	6983	Feed Across Lever Extension Position
		Arm Support Screw Washer
1952	6983	Feed Across Lever Extension Roller and Stud
430 c	6994	Feed Across Lever Extension Stop Screw
1520e	6994	
		Nut
59724	6987	Feed Across Lever Hinge Stud
160r	6998	" " " " Clamping
	•	Screw

24

.

NO. PLATE		NAME		
62118 6985	Feed Across	s Lever Plate	with 173	741
62119 6985	** **			
1094F 6985	** **	" "		•••••
55300 6985	** **			Pin
17733 6982	** **		-	g
17734 6982	** **	" "	"	Block
	(two piec	es)		
145F 6982		s Lever Sock		
	Set Screw			
1528J 6982	Feed Acros	s Lever Sock	et Bear	ing Block
		· Nut		
62120 6984		s Regulator		
1187e 6982	** **			Stud
1676c 6982	** **	"	"	" Nut
17738 6982		"	"	"
	Washer.			
17739 6982	Feed Acro	ss Regulator	Adjust	ting Stud
	Sleeve			••••
1188d 6998		s Regulator H	linge Scr	ew
62121 6985	** **			• • • • • • • • • •
50324e 6985	** **	"		v Stud
1655e 6985		"	" "	" Nut
14017 6985	" "	"	"	** **
	Washen			
	washer.			
17741 6985	Feed Acros	s Regulator L	ink Stud	1
17741 6985 124690 7022	Feed Across " Cam v	s Regulator L vith two 1192	ink Stud c, three (1 each 190D,
	Feed Across " Cam v	s Regulator L	ink Stud c, three (1 each 190D,
	Feed Across " Cam v 17874, 12	s Regulator L vith two 11926 24616, 124622	ink Stud c, three o 2 and tv	l each 190 D , velve 335j
124690 7022	Feed Across " Cam v 17874, 12 Feed Cam 2	s Regulator L vith two 1192	ink Stud c, three o 2 and tw n with	l each 190ь, velve 335л 1441с and
124690 7022 18415 6987	Feed Across " Cam v 17874, 12 Feed Cam 1 1442c	s Regulator L vith two 11920 24616, 124622 Driving Worn	ink Stud c, three o 2 and tw n with	l each 190D, velve 335J 1441c and
124690 7022 18415 6987 1442c 6987	Feed Across " Cam v 17874, 12 Feed Cam 1 1442c	s Regulator L vith two 11920 24616, 124622 Driving Worn	ink Stuc c, three o 2 and tw n with n Positic	l each 190D, velve 335J 1441c and
124690 7022 18415 6987 1442c 6987 1441c 6987	Feed Across " Cam v 17874, 12 Feed Cam 7 1442c Feed Cam 7	s Regulator L vith two 11920 24616, 124622 Driving Worn Driving Worn	ink Stuc c, three o 2 and tw n with n Positic Set Set	l each 190D, velve 335J 1441c and on Screw rew
124690 7022 18415 6987 1442c 6987 1441c 6987 17797 6977	Feed Across " Cam v 17874, 12 Feed Cam 1 1442c Feed Cam 1 " "	s Regulator L vith two 11920 24616, 124622 Driving Worn Driving Worn """	ink Stuc c, three o 2 and tw n with n Positic Set Set	l each 190D, velve 335J 1441c and on Screw rew with 453c
124690 7022 18415 6987 1442c 6987 1441c 6987 17797 6977 3012 7019	Feed Across " Cam v 17874, 12 Feed Cam 1 1442c Feed Cam " "	s Regulator L vith two 11920 24616, 124622 Driving Worn Driving Worn """"	ink Stud c, three 6 2 and tw n with n Positio Set Set Wheel "	l each 190b, velve 3355 1441c and on Screw rew with 453c Pin
124690 7022 18415 6987 1442c 6987 1441c 6987 17797 6977 3012 7019 453c 6987	Feed Across " Cam v 17874, 12 Feed Cam 1442c Feed Cam " " " " " "	s Regulator L vith two 11920 24616, 124622 Driving Worn 	ink Stuc c, three o 2 and tw a with n With Set Set Wheel "	l each 190b, velve 3355 1441c and on Screw rew with 453c Pin Set Screw
124690 7022 18415 6987 1442c 6987 1441c 6987 17797 6977 3012 7019 453c 6987 18384 7019	Feed Across " Cam v 17874, 12 Feed Cam 1442c Feed Cam " " " " " " " " " " " " " " "	s Regulator L vith two 11920 24616, 124622 Driving Worn Driving Worn """" " "" " " " " " " " "	ink Stuc c, three 6 2 and tw n with n Positic Set Set Wheel "	l each 190b, velve 335J 1441c and on Screw rew with 453c Pin Set Screw
124690 7022 18415 6987 1442c 6987 1441c 6987 17797 6977 3012 7019 453c 6987 18384 7019 1192c 6987	Feed Across " Cam v 17874, 12 Feed Cam 1 1442c Feed Cam 2 "	s Regulator L vith two 11924 24616, 124622 Driving Worn Driving Worn """" " " " " " " " " " " " " " " " " "	ink Stuc c, three o 2 and tv n with 	l each 190b, velve 335J 1441c and on Serew rew with 453c Pin Set Screw
124690 7022 18415 6987 1442c 6987 1441c 6987 17797 6977 3012 7019 453c 6987 18384 7019 1192c 6987 59728 6989	Feed Across " Cam v 17874, 12 Feed Cam 1 1442c Feed Cam 2 "	s Regulator L vith two 11924 24616, 124622 Driving Worn 	ink Stuc c, three 6 2 and tw n with n Positic Set Set Wheel "	l each 190D, velve 335J 1441c and on Serew rew with 453c Pin Set Screw
124690 7022 18415 6987 1442c 6987 1441c 6987 17797 6977 3012 7019 453c 6987 18384 7019 1192c 6987 59728 6989 1653c 6999	Feed Across " Cam v 17874, 12 Feed Cam 1 1442c Feed Cam 2 " " " " " " "	s Regulator L vith two 11924 24616, 124622 Driving Worn """"""""""""""""""""""""""""""""""""	ink Stuc c, three e 2 and tw n with n Positic Set Se Wheel "	l each 190D, velve 335J 1441c and on Serew with 453c Pin Set Screw
$\begin{array}{cccccccccccccccccccccccccccccccccccc$	Feed Across " Cam v 17874, 12 Feed Cam 1 1442c Feed Cam 2 " " " " " " "	s Regulator L vith two 11920 24616, 124622 Driving Worm 	ink Stuc c, three 6 2 and tv n with n Positic Set Set Wheel "	l each 190D, velve 335J 1441c and on Serew rew with 453c Pin Set Screw
124690 7022 18415 6987 1442c 6987 1441c 6987 17797 6977 3012 7019 453c 6987 18884 7019 1192c 6987 59728 6989 1653c 6999 62297 7023 124683 7023	Feed Across " Cam v 17874, 12 Feed Cam 1 1442c Feed Cam 2 " " " " " " " " " " " " " " "	s Regulator L vith two 11920 24616, 124622 Driving Worn """"""""""""""""""""""""""""""""""""	ink Stuc c, three 6 2 and tv n with n Positic Set Set Wheel " "	l each 190D, velve 335J 1441c and on Serew with 453c Pin Set Screw ons
124690 7022 18415 6987 1442c 6987 1441c 6987 17797 6977 3012 7019 453c 6987 18384 7019 1192c 6987 59728 6989 1653c 6999 62297 7023 124683 7023 *18445 6989	Feed Across " Cam v 17874, 12 Feed Cam 1 1442c Feed Cam 2 " " " " " " " " " " " " " " "	s Regulator L vith two 11920 24616, 124622 Driving Worm """"""""""""""""""""""""""""""""""""	ink Stuc c, three 6 2 and tv n with n Positic Set Set Wheel "	l each 190D, velve 335J 1441c and on Serew with 453c Pin Set Screw ons
124690 7022 18415 6987 1442c 6987 1441c 6987 17797 6977 3012 7019 453c 6987 18884 7019 1192c 6987 59728 6989 1653c 6999 62297 7023 124683 7023	Feed Across " Cam v 17874, 12 Feed Cam 1442c Feed Cam " " " " " " " " " " " " " " "	s Regulator L vith two 11920 24616, 124622 Driving Worm """"""""""""""""""""""""""""""""""""	ink Stuc c, three 6 2 and tv n with n Positic Set Sec Wheel " " flat butt	1 each 190D, velve 335J 1441c and on Screw. rew. with 453c Pin. Set Screw
124690 7022 18415 6987 1442c 6987 1441c 6987 17797 6977 3012 7019 453c 6987 18384 7019 1192c 6987 59728 6989 1653c 6999 62297 7023 124683 7023 *18445 6989	Feed Across " Cam v 17874, 12 Feed Cam 1442c Feed Cam " " " " " " " " " " " " " " "	s Regulator L vith two 11920 24616, 124622 Driving Worm """"""""""""""""""""""""""""""""""""	ink Stuc c, three 6 2 and tv n with n Positic Set Set Wheel " " flat butt IS445 w S308, 621	l each 190D, velve 335J 1441c and on Screw with 453c Pin Set Screw ons ons ith 934D, 118, 62119,
124690 7022 18415 6987 1442c 6987 1441c 6987 17797 6977 3012 7019 453c 6987 18843 7019 1192c 6987 59728 6989 1653c 6999 62297 7023 124683 7023 *18445 6989 62123	Feed Across " Cam v 17874, 12 Feed Cam 1442c Feed Cam " " " " " " " " " " " " " " "	s Regulator L vith two 11920 24616, 124622 Driving Worn Driving Worn Driving Worn Driving Worn for two-hole f Carrier Bar. 	ink Stuc c, three 6 2 and tw a with 	l each 190D, velve 335J 1441c and on Serew with 453c Pin Set Screw ons ons ith 934D, 118, 62119,
124690 7022 18415 6987 1442c 6987 1441c 6987 1707 6977 3012 7019 453c 6987 1884 7019 192c 6987 59728 6999 62297 7023 124683 7023 *18445 6989 62123 — 59730 6987	Feed Across " Cam v 17874, 12 Feed Cam 1442c Feed Cam " " " " " " " " " " " " " " "	s Regulator L vith two 11920 24616, 124622 Driving Worm 	ink Stuc c, three 6 2 and tv a with n Positic Set Set Wheel " " flat butt 	l each 190D, velve 335J 1441c and on Serew with 453c Pin Set Screw ons ith 934D, 118, 62119,
124690 7022 18415 6987 1442c 6987 1441c 6987 17797 6977 3012 7019 453c 6987 18843 7019 1192c 6987 59728 6989 1653c 6999 62297 7023 124683 7023 *18445 6989 62123	Feed Across " Cam v 17874, 12 Feed Cam 1442c Feed Cam " " " " " " " " " " " " " " "	s Regulator L vith two 11920 24616, 124622 Driving Worm Driving Worm Driving Worm Driving Worm for two-hole f Carrier Bar. 	ink Stuc c, three 6 2 and tv a with n Positic Set Set Wheel " " flat butt S445 w S368, 621 906	l each 190D, velve 335J 1441c and on Serew with 453c Pin Set Screw ons ith 934D, 118, 62119,

NO. PLATE	NAME
934p 6987	Feed Plate Carrier Bar Plate Screw
1654c 7023	" " Nut
17806 7023	" " Position Stud
1195E 7023	" " Screw Stud
17742 6984	" Regulator with 1953
62117 6984	" "Bracket with 17732 and
0-117 0554	three 160b
*17732	Feed Regulator Bracket Cap
160p 6998	" " " Serew
\$589 7019	" " Dowel Pin
1177p 6978	" " Screw
17744 6987	" " Hinge Stud
17743 6987	" " Post
1953 7019	" " Roller and Screw Stud
10.00 1010	with 1655c and 14017
1655c 6985	Feed Regulator Roller and Screw Stud
	Nut
14017 6985	Feed Regulator Roller and Screw Stud
	Nut Washer
, 1190c 6987	Feed Regulator Stop Screw
17745 6987	" " Swivel
1191p 6987	" " Thumb Screw
59731 6990	Knife
62124 6975	" Bar with 62130 and two 3021
62124 - 6910 = 62125 - 6990	•
164p 6990	Cap
62126 6990	" " Screw " " Connection with 17917
190b 6990	" " " Screw
17915 6990	" " Slide Block
17917	" " " " " " 17915
11511	with 17916
17916 6996	
17916 6990 59734 6990	Knife Bar Connection Slide Block Stud
99194 0990	Driving Level with 225F and
	59735
1382F 6998	Knife Bar Driving Lever Hinge Screw
1681c 6999	Nut
59735 6990	LUCK Stud
223F 6990	Screw.
62127 6990	• • • • • • • • • • • • • • • • • • •
1235F 6990	Screw
8734 7015	Retaining Spring
$\begin{array}{rrrr} 62192 & 7015 \\ 62128 & 6990 \end{array}$	Dracket
	1101der with 59759
	Cap with 59759
691 F 6990 59739 6990	Screw
62130 6990	Stuu
02190 0990	" " Connection

NO. PLATE	NAME
3021 6980	Knife Holder Connection Rivet
59739 6990	" " Stud
236r 6990	" Screw
124666 7023	Looper with 34418 and 124675
*59742	" Collar
59743 6991	" Driving Shaft
62131 6991	"""Bushing
52045 6992	" " " Packing
	(cotton)
1148c 7015	Looper Driving Shaft Bushing Set Screw.
59745 6991	" " Collar with two 465c
465c 6991	" " " Set Screw
59746 6991	" " Coupling with two
	50150c
50150c 6991	Looper Driving Shaft Coupling Set Screw.
59707 6976	" " Gear with two 1253c
59747 6992	" " " Cover
190d 6990	" " " " Screw
1253c 6976	" " " Set Screw
59748 6991	" " Universal Joint
50150c 6991	" Set Screw
59749 6989	" Shaft with 50150c and 59742
59745 6991	" " Collar with two 465c
465c 6991	" " Set Screw
59746 6991	" " Coupling with two 50150c
50150c 6991	" " Set Screw
59750 6991	" " Eccentric with two 624c
62132 6991	" " Connection with
	59752 and two 171E
*59752	Looper Shaft Eccentric Connection Cap
171e 6991	
	Screw
62133 6991	Looper Shaft Eccentric Connection Stud
	(eccentric)
1095F 6991	Looper Shaft Eccentric Connection Stud
	Cap Screw
1259c 6991	Looper Shaft Eccentric Connection Stud
	Set Screw
624c 6991	Looper Shaft Eccentric Set Screw
62134 6991	" " Slide Block
62135 6991	" " " Cap
1186c 6991	« « « " Screw
124675 7023	" Thread Retaining Pin
34418 6991	" Washer
59756 6989	Needle Bar with 1072F
39203 6992	" " Connecting Link
377c 6992	" " " Hinge Screw

NO. PLATE	NAME
1518E 6992	Needle Bar Connecting Link Hinge Screw
	Nut.
2052 6992	Needle Bar Connecting Stud with 155c
155c 6992	" " " Set Screw
59757 6992	" " Crank Wheel with 448c and
00101 0002	1293c
1293c 6992	Needle Bar Crank Wheel Position Screw.
448c 6992	" " " Set Screw
124603 7019	" " Thread Retainer Bracket with
	460c
460c 7019	Needle Bar Thread Retainer Bracket Set
4000 7015	Screw
42348 7019	Needle Bar Thread Retainer Disc (inside).
10106 7019	" " " " " (outside)
10107 7019	" " " Spring.
93c 7019	
300 1015	Screw
124604 7019	Needle Bar Thread Retainer Thread Guide
124605	Needle Bar Thread Retainer Thread Guide Needle Bar Thread Retainer complete, Nos.
124000	93c, 10106, 10107, 42348, 124603 and
	124604
62300 7019	Needle Guard
59759 6993	" " Cam with two 465c
465c 6991	Cam with two 4000
2273 6983	oet ocrew
59760 6989	" " Pin
59761 6993	"""Shaft """Collar with two 465c.
465c 6991	
403C 0991 59762 6993	Set Screw
09102 0990	Clairk with 01012 and
51812 6993	two 465c Needle Guard Shaft Crank Roller and Stud
465c 6991	
59763 6993	bet Screw
59764 6989	
2022 6983	"""""Bracket
2022 0000	
965p 6993	Dowel Pin Needle Guard Shaft End Bearing Bracket
9000 0990	Screw
1480н 6993	Needle Guard Shaft End Bearing Cap
14004 0555	Screw
59765 6993	
	Needle Guard Shaft Spring.
59766 6993	Collar with
	624c
624c 6991	Needle Guard Shaft Spring Collar Set
	Screw
233d 6995	Needle Guard Shaft Spring Screw
1072f 6993	" Set Screw

NO. PLATE	NAME
2058 6989	Presser Bar
17841 6992	" " Collar with two 196F
196f 6992	" " " Set Screw
17842 6992	" " Guide Bracket with 453c
453c 6987	" " " Set Screw
124681 7020	" " Lifting Lever
124606 7020	" " " Bracket
164E 6990	« « « " Screw
1201p 7006	" " " Hinge Screw
17845 6984	""" " Rod
17846	" " " " Chain
8414 6989	" " Spring
17941 6977	Pulley (loose) 21/8 in. diam
17848 6977	" " Bushing
2269 6994	" " Position Pin
12020 6998	" " Cap Serew
17942 6977	" (tight) 2 ⁷ / ₈ in. diam., with 2269
2022 6983	" " Pin
17955	Pulleys complete, Nos. 1202D, 1206C, 17848,
11000	17854, 17941 and 17942
17853 6994	Starting Lever.
1262c 6998	" " Hinge Screw
1662c 6999	" " " Nut
17886 6984	" " Pitman
17854 6994	Stop Cam
17855 6994	" " Interlocking Rod
62136 6977	" " " Case with
	59771 and two 193p
62159	Stop Cam Interlocking Rod Case 62136
	with 1318D, 17855, 17863, 17864, 39222,
	39223 and two 1255D
59769 6977	Stop Cam Interlocking Rod Case Bracket
62186 —	Stop Cam Interlocking Rod Case Bracket
·	complete, Nos. 1182E, 1196c, 1204E,
	1254c, 1262c, 1508e, 1662c, 17853, 17859
	17861, 17862, 17872, 17873, 59769,
	62159 and two 898D
62137	Stop Cam Interlocking Rod Case Bracket
02101	62186 with 39343, 39344 and two 1186D
21828 6976	Stop Cam Interlocking Rod Case Bracket
	Dowel Pin.
50372p 7015	Stop Cam Interlocking Rod Case Bracket
	Screw
1204E 6998	Stop Cam Interlocking Rod Case Hinge
12016 0330	Screw
17010 0077	Stop Cam Interlocking Rod Case Socket
17859 6977	Joint
	JOINt

29

NO.	PLATE	
8981	6998	Stop Cam Interlocking Rod Case Socket
		Joint Cap Screw
39343	6981	Stop Cam Interlocking Rod Case Spring (flat)
430c	6994	Stop Cam Interlocking Rod Case Spring
		Adjusting Screw
1520e	6994	Stop Cam Interlocking Rod Case Spring Adjusting Screw Nut.
39344	6994	Stop Cam Interlocking Rod Case Spring
1100	0001	Bracket with 430c and 1520E
1186d	6991	Stop Cam Interlocking Rod Case Spring Bracket Screw
17861	6994	Stop Cam Interlocking Rod Case Stop Stud
1254c	6998	
		Screw Bushing
15 0 8e	6999	Stop Cam Interlocking Rod Case Stop
		Stud Screw Bushing Lock Nut
17862	6994	Stop Cam Interlocking Rod Case Stop Stud Spring
59771	6994	Stop Cam Interlocking Rod Case Wearing
100		Block
193D	6983	Stop Cam Interlocking Rod Case Wearing Block Screw
17863	6994	Stop Cam Interlocking Rod Spring
17864	6994	" " " Stop
1318d	6994	" " " Screw
3012	7019	" " Pin
1206c	6994	" " Screw
2102	6995	Tension Disc.
1560c	6995	" Regulating Thumb Nut
50148c	6995	" Screw Stud
42336	6995	" Spring
13915	6995	" "Bushing
10145	6995	" Thread Guide
124609	7023	Thread Controller Sleeve.
124607	7023	" " Spring
124608	7023	" " Collar with
		1477F
1477ғ	6980	Thread Controller Spring Collar Set Screw
124610	7023	" " Stud with 56549 and
		124631
*124631	<u> </u>	Thread Controller Stud Collar
56549		" " " " Pin
457c	7023	" " Set Screw
124611		Thread Controller complete, Nos. 124607
101010		to 124610
124612		Thread Nipper (lower) Blade

From the library of: Superior Sewing Machine & Supply LLC

NO.	PLATE			NAME		
*124613		Thread	Nipper	(lower)	Blade	Carrier with
		12461				
124614	7023	Thread		r (low		Blade Carrier
						o 6037
6651	7023	Thread	Nipper	(lower)	Blade	e Carrier Cap
1						••••
124615	7023	Thread	Nipper (lower)	Blade	Carrier Hinge
6037	7023				Blade	Rivet
124616	7020	"	**	"		• • • • • • • • • • • •
3351	7023	"	"	"		Serew
124653	7020	"	"	"		retion
124618	7023	"	"	"	61	' Exten-
						••••
99к	7023		•••			ection Exten-
206j	7024					ection Exten-
		sion	Screw	• • • • • •		••••
124619	7023					nection Hinge
124620	7020	Thread "	Nipper "	(lower)	Drivi	ng Arm
8554	7019	"	"	••		1 111
124621	7020	"	"		Lever	with 237K
124622	7020	"				Guide
335j		"	"			percw.
8554	7019	"				Pin Set Serew
	c 7009		"	"		Shaft
124623	7020	"	"	"	"	" Bracket
*124682	7020	"	"	"	"	
1177ј	6978					
						· · · · · · · · · · · · · · · · · · ·
1743r	o 6979	Thread	Nipper	(uppe)	r) Adj	usting Thumb
						• • • • • • • • • • • • • • • •
59773	6995			(upper) Body	• • • • • • • • • • • • • •
	2 6991	"	" ,	"	"	Set Screw
59774	6995	"	"	"	• • • • • • •	with two
		5015	0c		• • • • •	
501500	c 6991					Set Screw
2921	6995	"	"	46		
12162	6995	"	"	"	"	Guide Pin
62169	6979	"	"	"	"	Spring
59775	6995	"	"	"		et
	b 6995	"	"	"		: Nut
59776	6995	"	"	"		with 13538
13538	6995	"	"	"	••	Position Pin.
13539	6995	"	"	"	"	Roller
13540	6995	"	""	**	**	" Pin

NO. PLAT	E NAME
2026 699	5 Thread Nipper (upper) Stud Spring
59777 —	- Thread Nipper (upper) Stud complete, Nos.
	13539, 13540 and 59776
59778	- Thread Nipper (upper) complete, Nos.
	1527d, 1743d, 2026, 59773, 59775, 59777,
	62169 and two 2921
124625	- Thread Take-up Body with 62172
42808 6979	
62171 6979	
337р 6979	
62172 6979	
124626 7019	
	62171 and 124625
691 f 6990) Thread Take-up Screw
39452 6979) " Wiper Body
39453 6979	
330d 6979) " " " Screw
1207d 6979) """"Hinge Screw
59787 6979) " " " Support
641c 6979	
39455 6979) " " " Wire
39456 6979	
1302b 6979	" " " " " Screw
124627 702-	Throat Plate with 124615
59799 7024	" " " Needle Guard
206d 702-	" " " Screw
691r 6990	
59790 7024	" " Thread Retainer
1477d 6980	" " " Serew
17872 6994	
1196c 6998	" " Hinge Screw
17873 6994	
1182E 6978	" " " Screw
17874 - 6987	Tripping Point
190 6990	

MACHINE No. 114-8

FOR CLOTHING, SHIRTWAISTS, ETC. MAKES CROSS STITCHES IN FOUR-HOLE BUTTONS AND CAN BE ADJUSTED FOR TWO-HOLE AND BAR BUTTONS. MAKES TWENTY-ONE STITCHES, INCLUDING THE FASTENING STITCH; FITTED WITH IMPROVED THREAD CONTROLLING MECHANISM AND THREAD NIPPING DEVICE TO HOLD THE END OF THE THREAD UNTIL THE FIRST STITCH IS MADE.

This Machine is the same as 114-7 with the following exceptions:

NO.	PLATE	NAME
59722	6984	Feed Across Lever Extension Position Arm,
		in place of 124689
124688	7022	Feed Cam with two each 190b, 1192c,
		17874, 124616, 124630 and ten 335J, in
		place of 124690
124630	7020	Thread Nipper (lower) Lever Guide, in
		place of 124622

ACCESSORIES

NO.	PLATE	NAME
59797	7005	Button Tray with two wood screws 11/4 in.
		No. 14
18419		Cylinder Base Plate with two 453c
18420	7006	" " Hinge Connection
18423	7006	ee ee ee ee ee
	`	Hinge Pin
453c	6987	Cylinder Base Plate Hinge Connection
		Hinge Pin Set Screw
18424	7005	Cylinder Base Plate (hinged) complete,
		Nos. 18419, two each 18420, 18423,
		three wood screws 11/4 in. No. 12 and
		four 134D
134v	7006	Cylinder Base Plate Screw
36565	7007	Oiler (copper plated) with 36566
36566	7007	" Spout, 9 in. long, with 120117
120117	7025	" " Washer (leather)
11831	7007	Screw Driver (large)
26026	7007	" " (small)
4822	7007	Wrench for 1528 and 1547
10875	7007	" " 1518, 1520, 1649, 1650 and 1662
17905	7007	" " 1176, 1178, 1654, 1655, 1676
		and 1681
25200	7007	Wrench for 1527
27662	7007	" " 1254 and 1508

PROTECTOR

NO.	PLATE	NAME
39489	7008	Arm with 39490
160c	7009	" Clamping Screw
39490		Blade
39491	7008	Bracket with two each 426c and 448c
426c	7009	" Adjusting Screw
50351d	7009	" Screw
39492	7009	Crank with 160c
39493	7009	" Bracket with 1120c and two 454c
454c	7009	" " Set Screw
52598	7009	" Hinge Stud
1120c	7009	" " Set Screw
39494	7008	Rod
15261	7009	" Collar with 237F
237г	7009	" " Set Screw
39495	7009	" Connection
176d	7009	" " Screw
1099ғ	7009	" Screw Stud
39496	7008	" Sleeve
448c	7009	". " Set Screw
39497	7009	" Spring
15261	7009	" " Collar with 237F
237f	7009	" " Set Screw
63753		Protector (front of needle) Nos. 1099F,
		39489, 39491 to 39494, 39496, 39497,
		52598 and two 15261
39498	—	Protector (front of needle) complete, Nos.
		39495, 63753 and two each 176p and
		50351р

STARTING LEVER AND FOOT LIFTER PARTS

NO.	PLATE	NAME	
17876	7005	Treadle with 443c	
17877	7005	" Pitman Rod (lower)	
17878	7005	" " " (upper)	
17879	7005	" " Clamp with two 161p	
161 d	6998	" " " Screw	
17880	7005	Treadle Pitman complete, Nos. 17877 to	
		17879	
17881	7006	Treadle Shaft	
443c	7015	" " Set Screw	
17882	7006	" Spring	
17883	7005	" Stand	

34

NO.	PLATE	NAME
17884	·	Treadle complete, Nos. 17876, 17881 to
		17883 and two wood screws 1 in. No. 10
17885	·•	Treadle and Pitman complete, Nos. 17880
		and 17884

STAND

FOR ELECTRIC MOTOR

NO. PLATE	NAME
46645 —	Belt, size 1/4 in., length 451/2 in., with
	25127
25127 7008	Belt Hook
46667 7219	Brace
748e 7006	" Screw
46522 7219	Leg
4881 7219	Motor Treadle
46614 7219	" " Bracket (left)
1177e 6978	" " " Screw
46615 7219	" " (right)
1177e 6978	""" " Screw
4879 7025	" " Chain Connecting Link
4882 7025	" " Shaft
4883 7025	" " Spring
46616 7219	Motor Treadle complete, Nos. 4879, 4881
	to 4883, 46614 and 46615
4881 7219	Starting Treadle
46614 7219	" " Bracket (left)
1177е 6978	" " " Screw
46615 7219	" " " (right)
1177e 6978	" " " Screw
4879 7025	" Chain Connecting Link
4882 7025	Shart
4883 7025	opring
46616 7219	Starting Treadle complete, Nos. 4879, 4881
	to 4883, 40614 and 46615
46617 7219	Treadle Support
46618	40017 WILL LWO 40010
5 00 0000	and four 1177E
780E 6998	Treadle Support Bolt with 1600E
1600e 6999 25086 7025	
25086 7025 25285 ——	Wrench Stand (iron work) complete, Nos. 25086,
20200	46618, 46667, two each 780E, 46522 and
	four 748E
5670	Presser Bar Lifting Lever Chain, length
	26 in. to 35 in., with 56864 and 56865
	20 m. to 00 m., white oboot and 00000

35

STAND

NO. 6439	PLATE	NAME Starting Lever Chain, length 36 in. to 45 in., with 56864 and 56865
.2	NOTE:	When ordering 5670 or 6439 give length required
$56864 \\ 56865$		Chain Hook (large) " (small)

TABLE BELT GUIDE

NO. PLATE	NAME
39218 7005	Belt Guide with two 168E
168E 6998	" " Set Screw
17892 7005	Bracket with two 153E
17893 7005	Pulley
39219 7005	" Shaft (long) with 17896
39220 7005	" " (short) with 17896
17896 7006	" " Plug
153E 6998	" " Set Screw
39221	Table Belt Guide complete, Nos. 17892,
	39219, 39220, two each 17893, 39218
	and three wood screws 1¼ in. No. 12

THREAD UNWINDER

FOR ONE LARGE SPOOL OR ONE LARGE CONE OF THREAD

NO.	PLATE		NAME
27623	2836	Spool	Pin
1550	6992	"	" Set Screw
41526	2836	"	Rest.
*60701		"	" 41526 with 155c and 1149c
41527		"	" 60701 with 27623
1149c	6998	"	" Set Screw
27940	2836	"	Stand with 453c
41514	2836	"	Weight, 4 in. diam., with 41515
41515	7006	**	" Centre Pin
27739	2836	Threa	d Cone (wood)
41630	2836	"	Guard with 208E and 41569
41569	7006	"	" Eyelet
41637	2836	"	" Rod (lower)
41638	2836	"	" " (upper)
41639	2836	"	" " Coupling with two 456c
456c	6998	"	" " Set Serew
41640		Threa	d Guard Rod complete, 30 in. long,
			a. 41637 to 41639

36

•

THREAD UNWINDER

NO. PLATE	NAME
453c 6987	Thread Guard Rod Set Screw
208e 6980	" " Screw
41529 2836	Thread Unwinder complete, Nos. 27739,
	27940, 41514, 41527, 41630, 41640 and
	three wood screws 1 in. No. 12
60771 7006	Thread Guide
60772	" " 60771 with 41635
41635 7006	" " Bracket with 175D
175d 7006	" " Set Screw
60773 ——	Thread Unwinder with Thread Guide com-
	plete, Nos. 41529 and 60772

OBSOLETE PARTS

NO.	PLATE	NAME
59722	6984	Feed Across Lever Extension Position Arm for 114-7 Machine
124668		Feed Cam with two 1192c, three each 190D, 17874, 124669, 124670 and twelve 335J, for 114-7 Machine
124671		Feed Cam with two cach 190D, 1192c, 17874, 124669, 124672 and eight 335J, for 114-8 Machine, use 124688
59758	6993	Needle Guard for 114-7 and 114-8 Ma- chines
17843	6981	Presser Bar Lifting Lever
124669	7025	Thread Nipper (lower) Cam for 124668 and 124671
124670	7025	Thread Nipper (lower) Lever Guide for 124668
124672	7025	Thread Nipper (lower) Lever Guide for 124671
124624	7025	Thread Nipper (lower) Lever Shaft Bracket

SINCER Needles should be used in SINCER Machines These Needles and their Containers are marked with the Company's Trade Mark "SIMANCO.**"1

> Needles in Containers marked "FOR SINGER MACHINES"

From the library of: Superior Sewing Machine 8

37

Supply LLC

SINGER Needles should be used in SINGER Machines These Needles and their Containers are marked with the Company's Trade Mark "SIMANCO.**"

Needles in Containers marked

"FOR SINGER MACHINES"

are NOT **SINGER** made needles.

2

NO. PLATE	NAME
93c 7019	Needle Bar Thread Retainer Disc Spring
	Screw for 124605
99к 7023	Thread Nipper (lower) Connection Exten-
	sion Hinge Screw
134d 7006	Cylinder Base Plate Screw for 18424 .
145г 6982	Feed Across Lever Socket Bearing Block
	Set Screw
153e 6998	Table Belt Guide Pulley Shaft Set Screw
	for 17892
155c 6992	Needle Bar Connecting Stud Set Screw
	for 2052
155c 6992	Thread Unwinder Spool Pin Set Screw for
	60701
160d 6998	Feed Across Lever Hinge Stud Clamping
	Screw
160d 6998	Feed Regulator Bracket Cap Screw for
	62117
160c 7009	Protector Arm Clamping Screw for 39492
161d 6998	Treadle Pitman Rod Clamp Screw for
	17879
164d 6990	Face Plate Screw
164d 6990	Knife Bar Cap Screw
164e 6990	Presser Bar Lifting Lever Bracket Screw
	for 62295
168E 6998	Table Belt Guide Set Screw for 39218
171E 6991	Looper Shaft Ball Connection Cap Screw
	for 62132
171e 6991	Looper Shaft Eccentric Connection Cap
	Screw for 62132
175d 7006	Thread Unwinder Thread Guide Bracket
	Set Screw for 41635
176p 7009	Button Clamp Lifter Screw
176p 7009	Protector Rod Connection Screw for 39498
184E 6998	Belt Cover Bracket Screw Stud for 59795
190p 6990	Arm Side Cover Screw
190p 6990	Cloth Plate Screw
190p 6990	Knife Bar Connection Screw
190p 6990	Looper Driving Shaft Gear Cover Screw.
190p 6990	Tripping Point Screw for 124644, 124645,
	124668, 124671, 124688 and 124690
193d 6983	Feed Across Lever Extension Disengaging
1000 0000	Eccentric Connection Spring Screw
	Teconorio composition obring poroutiti

NO. PLATE	NAME
193D 6983	Stop Cam Interlocking Rod Case Wearing
	Block Screw for 62136
196f 6992	Presser Bar Collar Set Screw for 17841.
206j 7024	Thread Nipper (lower) Connection Exten-
	sion Screw
206d 7024	Throat Plate Needle Guard Screw
208d 6980	Face Plate Thread Nipper Disc Cover
	Screw for 59712
208e 6980	Thread Unwinder Thread Guard Screw for 41630
217р 6998	Belt Cover Screw
223г 6990	Knife Bar Driving Lever Lock Stud Screw
	for 59734
229ј 6978	Button Clamp Spring Screw for 63928
229д 6978	Face Plate Thread Guard Screw for 59712
233d 6995	Needle Guard Shaft Spring Screw
236f 6990	Knife Screw
237k 7009	Thread Nipper (lower) Lever Set Screw for 124621
237f 7009	Protector Rod Collar Set Screw for 15261
237f 7009	" " Spring Collar Set Screw for
	15261
238d 6983	Feed Across Lever Extension Disengaging
	Eccentric Connection Stop Screw
286d 6980	Cylinder Top Cover Thumb Screw
330d 6979	Thread Wiper Body Finger Screw
335j 7023	" Nipper (lower) Cam Screw for
	124644, 124645, 124668, 124671, 124688
995- 7009	and 124690
335j 7023	Thread Nipper (lower) Lever Guide Screw
	for 124644, 124645, 124668, 124671, 124688 and 124690
337d 6979	Thread Take-up Roller Cap Screw for
0010 0010	124626
377c 6992	Needle Bar Connecting Link Hinge Screw
426c 7009	Protector Bracket Adjusting Screw for 39491
430c 6994	Feed Across Lever Extension Stop Screw
430c 6994	Stop Cam Interlocking Rod Case Spring
	Adjusting Screw for 39344
435c 7015	Arm Shaft (upright) Bushing (lower) Set Screw
443c 7015	Treadle Shaft Set Screw for 17876
448c 6992	Arm Shaft (upright) Bushing (upper) Set
440- 0000	Screw
448c 6992	Needle Bar Crank Wheel Set Screw for
	59757

_

NO. PLATE	NAME
448c 7009	Protector Rod Sleeve Set Screw for 39491
453c 6987	Cylinder Base Plate Hinge Connection
	Hinge Fin Set Screw for 18419
453c 6987	Feed Cam Driving Worm Wheel Set Screw for 17797
453c 6987	Presser Bar Guide Bracket Set Screw for 17842
453c 6987	Thread Unwinder Thread Guard Rod Set Screw for 27940
454c 7009	Protector Crank Bracket Set Screw for 39493
456c 6998	Thread Unwinder Thread Guard Rod Coupling Set Screw for 41639
457c 7023	Thread Controller Stud Set Screw
460c 7019	Needle Bar Thread Retainer Bracket Set Screw for 124603
465c 6991	Looper Driving Shaft Collar Set Screw for 59745
465c 6991	Looper Shaft Collar Set Screw for 59745
465c 6991	Needle Guard Cam Set Screw for 59759 and 124601
465c 6991	Needle Guard Shaft Collar Set Screw for 59761
465c 6991	Needle Guard Shaft Crank Set Screw for 59762 and 124602
624c 6991	Looper Shaft Ball Set Screw for 62197
624c 6991	" " Eccentric Set Screw for 59750
624c 6991	Needle Guard Shaft Spring Collar Set Screw for 59766
624c 6991	Thread Nipper (upper) Body Set Screw
641c 6979	" Wiper Body Support Set Screw
665j 7023	" Nipper (lower) Blade Carrier Cap Screw
co1- cooo	
691F 6990 691F 6990	Knife Holder Cap Screw Thread Take-up Screw
691F 6990	Throat Plate Screw
704j 7019	Button Clamp Locking Device Latch
1043 1013	Clamping Screw for 124677
742f 6980	Cloth Plate Guide Block (left) Screw for 62105 and 62182
748e 7006	Brace Screw for 25285
780e 6998	Treadle Support Bolt with 1600E, for 25285
880e 6998	Arm Screw
898d 6998	Stop Cam Interlocking Rod Case Socket Joint Cap Screw for 62186

			-	
N	А	м.	E	

NO. PLATE	NAME
934d 6987	Feed Plate Carrier Bar Plate Screw for 62123.
965d 6993	Needle Guard Shaft End Bearing Bracket Screw
999d 6983	Feed Across Lever Extension Disengaging Eccentric Connection Hinge Screw
1034р 6980	Cylinder End Cover Spring Screw for 62184
1036c 6976	Arm Shaft (horizontal) Gear Set Screw for 59703
1072f 6993	Needle Set Screw for 59756 and 62299
1094г 6985	Feed Across Lever Plate Screw for 62123
1095f 6991	Looper Shaft Ball Connection Stud Cap Screw for 114-5 and 114-6 Machines
1095f 6991	Looper Shaft Eccentric Connection Stud Cap Screw for 114-7 and 114-8 Machines
1099г 7009	Protector Rod Screw Stud for 63753
1120c 7009	" Crank Hinge Stud Set Screw for 39493
1148c 7015	Looper Driving Shaft Bushing Set Screw
1149c 6998	Thread Unwinder Spool Rest Set Screw for 60701
1175 J 69 78	Button Clamp Hinge Screw for 63928
1176J 6978	" " Arm Hinge Plate Screw
1177р 6978	" " Pressure Spring Bracket
	Screw
1177р 6978	Feed Regulator Bracket Screw
1177E 6978	Motor Treadle Bracket (left) Screw for 46618
1177E 6978	Motor Treadle Bracket (right) Screw for 46618
1177e 6978	Starting Treadle Bracket (left) Screw for 46618
1177E 6978	Starting Treadle Bracket (right) Screw for 46618
1177j 6978	Thread Nipper (lower) Lever Shaft Bracket Screw
1178j 6978	Button Clamp Pressure Spring Screw
1180j 6979	" " Spreader Lever Locking Thumb Screw for 63928
1181j 7019	Button Clamp Spreader Spring Screw for 63928
1182j 6978	Button Clamp Spreader Screw for 63928
1182E 6978	Trip Lever Spring Screw for 62186
1183j 6979	Button Clamp Stop Screw for 63928
1184E 6982	Feed Across Knuckle Joint Connection Hinge Screw
	-

NO. PLATE	NAME
1185c 6982	Feed Across Lever Ball Stud Set Screw for 59713
1186c 6991	Looper Shaft Slide Block Cap Screw
1186c 6991	Stop Cam Interlocking Rod Case Spring
	Bracket Screw for 62137
1187E 6982	Feed Across Regulator Adjusting Stud
1188d 6998	" " Hinge Screw
1190c 6987	" Regulator Stop Screw
1191d 6987	" " Thumb Screw
1192c 6987	" Cam Set Screw for 124644, 124645, 124668, 124671, 124688 and 124690
1195E 7023	Feed Plate Screw Stud for 62123
1196c 6998	Trip Lever Hinge Screw for 62186
1201d 7006	Presser Bar Lifting Lever Hinge Screw
1202d 6998	Pulley (loose) Cap Screw for 17955
1204e 6998	Stop Cam Interlocking Rod Case Hinge Screw for 62186
1206c 6994	Stop Cam Screw for 17955
1207ь 6979	Thread Wiper Body Hinge Screw
1235F 6990	Knife Bar Guide Screw
1253c 6976	Arm Shaft (upright) Gear (lower) Set Screw for 59707
1253c 6976	Arm Shaft (upright) Gear (upper) Set Screw for 59708
1253c 6976	Looper Driving Shaft Gear Set Screw for 59707
1254c 6998	Stop Cam Interlocking Rod Case Stop Stud Screw Bushing for 62186
1255р 6976	Belt Shifter Clamp Screw for 62159
1259c 6991	Looper Shaft Ball Connection Stud Set Screw for 114-5 and 114-6 Machines
1259c 6991	Looper Shaft Eccentric Connection Stud Set Screw for 114-7 and 114-8 Machines
1262c 6998	Starting Lever Hinge Screw for 62186
1282c. 7019	Button Clamp Locking Device Latch Shaft Crank Connection Hinge Screw (lower)
1282c 7019	Button Clamp Locking Device Latch Shaft Crank Connection Hinge Screw (upper)
1293c 6992	Needle Bar Crank Wheel Position Screw for 59757
1302p 6979	Thread Wiper Body Wire Clamp Screw.
1318D 6994	Stop Cam Interlocking Rod Stop Screw for 62159
1382 f 6998	Knife Bar Driving Lever Hinge Screw
1404d 6983	Feed Across Lever Extension Position Arm Support Screw

NO. PLATE	NAME
1441c 6987	Feed Cam Driving Worm Set Screw for
	18415
1442c 6987	Feed Cam Driving Worm Position Screw
	for 18415
1477d 6980	Cylinder End Cover Bracket Screw for
	62184
1477р 6980	Cylinder End Cover Hinge Screw for 62184
1477f 6980	Thread Controller Spring Collar Set Screw
	for 124608
1477d 6980	Throat Plate Thread Retainer Screw for
	114-7 and 114-8 Machines
1480н 6993	Needle Guard Shaft End Bearing Cap Screw
1508E 6999	Stop Cam Interlocking Rod Case Stop
	Stud Screw Bushing Lock Nut for 62186
1518e 6992	Needle Bar Connecting Link Hinge Screw
	Nut.:
1520e 6994	Arm Shaft (horizontal) Bushing (back)
	Adjusting Screw Nut.
1520e 6994	Feed Across Lever Extension Stop Screw
	Nut
1520e 6994	Stop Cam Interlocking Rod Case Spring
1507- 0005	Adjusting Screw Nut for 39344
1527d 6995 1528j 6982	Thread Nipper (upper) Lock Nut for 59778
15285 0982	Feed Across Lever Socket Bearing Block Set Screw Nut
1547р 6980	Cloth Plate Guide Block (left) Screw Nut
	for 62105 and 62182
1560c 6995	Tension Regulating Thumb Nut.
1600e 6999	Treadle Support Bolt Nut for 780
1649c 6982	Feed Across Connection Adjusting Stud
	Nut (left)
1650c 6982	Feed Across Connection Adjusting Stud
	Nut (right)
1653c 6999	Feed Cam Shaft Nut.
1654c 7023	" Plate Nut
1655e 6985	" Across Regulator Link Screw Stud Nut
1655c 6985	Feed Regulator Roller and Screw Stud
	Nut for 1953
1662c 6999	Starting Lever Hinge Screw Nut for 62186
1676c 6982	Feed Across Regulator Adjusting Stud Nut
1681c 6999	Knife Bar Driving Lever Hinge Screw Nut
1743b 6979	Thread Nipper (upper) Adjusting Thumb Nut for 59778
1952 6983	Feed Across Lever Extension Roller and
	Stud for 59715

.

1953 7019 Feed Regulator Roller and Serew Stud with 1655c and 14017, for 17742 2022 6983 Feed Across Lever Extension Position Arm Pin 2022 6983 Needle Guard Shaft End Bearing Bracket Dowel Pin 2022 6983 Pulley (tight) Pin 2026 6995 Thread Nipper (upper) Stud Spring for 59778 2052 6992 Needle Bar Connecting Stud with 155c 2058 6995 Tension Disc 2107 6980 Face Plate Thread Guard for 59712 2273 6983 Feed Across Lever Extension Disengaging Eccentric Pin 2273 6983 Feed Across Lever Extension Disengaging Handle Pin 2273 6983 Needle Guard Pin 2273 6983 Needle Guard Pin 3012 7019 Stop Cam Pin 3012 7019 Stop Cam Pin 3012 6980 Knife Holder Connection Rivet fo	NO.	PLATE	NAME
1655c and 14017, for 1774220226983Feed Across Lever Extension Position Arm Pin20226983Needle Guard Shaft End Bearing Bracket Dowel Pin20226983Pulley (tight) Pin20266995Thread Nipper (upper) Stud Spring for 5977820526992Needle Bar Connecting Stud with 155c20526999Presser Bar21026995Tension Disc21036996Face Plate Thread Guard for 5971221046995Tension Disc21056994Button Clamp Locking Device Latch Shaft Crank Pin22696994Pulley (loose) Bushing Position Pin for 1794222736983Feed Across Lever Extension Disengaging Eccentric Pin22736983Feed Across Lever Extension Disengaging Handle Pin22736983Needle Guard Pin29216995Thread Nipper (upper) Dise for 5977830127019Stop Cam Pin30127019Stop Cam Pin30216980Knife Holder Connection Rivet for 6212444446976Arm Oil Tube for intermediate bearing48227007Wrench for 1528 and 1547 (Accessories)48797025Starting Treadle Chain Connection Link for 4661648817219Motor Treadle48837025Motor Treadle48837025Starting Treadle Shaft48837025Starting Treadle Shaft48837025Starting Treadle Shaft4883			
2022 6983 Feed Aercss Lever Extension Position Arm Pin. 2022 6983 Needle Guard Shaft End Bearing Bracket Dowel Pin. 2022 6983 Pulley (tight) Pin. 2026 6995 Thread Nipper (upper) Stud Spring for 59778. 2052 6992 Needle Bar Connecting Stud with 155c. 2058 6989 Presser Bar. 2107 6980 Face Plate Thread Guard for 59712. 2269 6994 Button Clamp Locking Device Latch Shaft Crank Pin. 2269 6994 Pulley (loose) Bushing Position Pin for 17942. 2273 6983 Feed Aeross Lever Extension Disengaging Eccentrie Pin. 2273 6983 Feed Aeross Lever Extension Disengaging Handle Pin. 2273 6983 Needle Guard Pin. 2021 6995 Thread Nipper (upper) Dise for 59778. 3012 7019 Feed Cam Driving Worm Wheel Pin. 3012 7019 Feed Cam Driving Worm Wheel Pin. 3021 6980 Knife Holder Connection Rivet for 62124 4448 6976 Arm Oil Tube for intermediate bearing. *4449 " Shaft (horizontal) Bushing (front) for 462105 for 46616.	2000		
20226983Needle Guard Shaft End Bearing Bracket Dowel Pin.20226983Pulley (tight) Pin.20266995Thread Nipper (upper) Stud Spring for 59778 .20526992Needle Bar Connecting Stud with 155c.20586989Presser Bar.21076980Face Plate Thread Guard for 59712.21076980Face Plate Thread Guard for 59712.22696994Button Clamp Locking Device Latch Shaft Crank Pin.22736983Feed Across Lever Extension Disengaging Eccentric Pin.22736983Feed Across Lever Extension Disengaging Handle Pin.22736983Needle Guard Pin.22736983Needle Guard Pin.22736983Needle Guard Pin.22736983Needle Guard Pin.20127019Feed Cam Driving Worm Wheel Pin.30127019Stop Cam Pin.30216980Knife Holder Connection Rivet for 6212444486976Arm Oil Tube for intermediate bearing.*4449	2022	6983	
Dowel Pin.20226983Pulley (tight) Pin.20266995Thread Nipper (upper) Stud Spring for 59778.20526992Needle Bar Connecting Stud with 155c.20586989Presser Bar.21026995Tension Disc.21076980Face Plate Thread Guard for 59712.22696994Button Clamp Locking Device Latch Shaft Crank Pin.22696994Pulley (loose) Bushing Position Pin for 17942.22736983Feed Across Lever Extension Disengaging Eccentric Pin.22736983Feed Across Lever Extension Disengaging Handle Pin.22736983Needle Guard Pin.22736983Needle Guard Pin.20127019Feed Cam Driving Worm Wheel Pin.30127019Stop Cam Pin.30127019Stop Cam Pin.30216980Knife Holder Connection Rivet for 6212444486976Arm Oil Tube for intermediate bearing.*4449		-	Arm Pin
Dowel Pin.20226983Pulley (tight) Pin.20266995Thread Nipper (upper) Stud Spring for 59778.20526992Needle Bar Connecting Stud with 155c.20586989Presser Bar.21026995Tension Disc.21076980Face Plate Thread Guard for 59712.22696994Button Clamp Locking Device Latch Shaft Crank Pin.22696994Pulley (loose) Bushing Position Pin for 17942.22736983Feed Across Lever Extension Disengaging Eccentric Pin.22736983Feed Across Lever Extension Disengaging Handle Pin.22736983Needle Guard Pin.22736983Needle Guard Pin.20127019Feed Cam Driving Worm Wheel Pin.30127019Stop Cam Pin.30127019Stop Cam Pin.30216980Knife Holder Connection Rivet for 6212444486976Arm Oil Tube for intermediate bearing.*4449	2022	6983	Needle Guard Shaft End Bearing Bracket
20266995Thread Nipper (upper) Stud Spring for 59778			Dowel Pin
20266995Thread Nipper (upper) Stud Spring for 59778	2022	6983	Pulley (tight) Pin
20526992Needle Bar Connecting Stud with 155c20586989Presser Bar21026995Tension Disc21076980Face Plate Thread Guard for 5971222696994Button Clamp Locking Device Latch Shaft Crank Pin22696994Pulley (loose) Bushing Position Pin for 1794222736983Feed Across Lever Extension Disengaging Eccentric Pin22736983Feed Across Lever Extension Disengaging Handle Pin22736983Needle Guard Pin22736983Needle Guard Pin22736983Needle Guard Pin22736983Needle Guard Pin22736983Needle Guard Pin22736983Needle Guard Pin20216995Thread Nipper (upper) Dise for 5977830127019Feed Cam Driving Worm Wheel Pin30216980Cloth Plate Guide Block (right) Rivet for 62105 and 6218230216980Knife Holder Connection Rivet for 6212444486976Arm Oil Tube for intermediate bearing*4449	2026	6995	Thread Nipper (upper) Stud Spring for
20586989Presser Bar.21026995Tension Disc.21076980Face Plate Thread Guard for 59712.22696994Button Clamp Locking Device Latch Shaft Crank Pin.22696994Pulley (loose) Bushing Position Pin for 17942.22736983Feed Across Lever Extension Disengaging Eccentric Pin.22736983Feed Across Lever Extension Disengaging Handle Pin.22736983Needle Guard Pin.22736983Needle Guard Pin.22736983Needle Guard Pin.22736983Needle Guard Pin.22736983Needle Guard Pin.20216995Thread Nipper (upper) Disc for 59778.30127019Feed Cam Driving Worm Wheel Pin.30216980Cloth Plate Guide Block (right) Rivet for 62105 and 62182.30216980Knife Holder Connection Rivet for 6212444486976Arm Oil Tube for intermediate bearing.*4449			59778
21026995Tension Disc.21076980Face Plate Thread Guard for 59712.22696994Button Clamp Locking Device Latch Shaft Crank Pin.22696994Pulley (loose) Bushing Position Pin for 17942.22736983Feed Acress Lever Extension Disengaging Eccentric Pin.22736983Feed Across Lever Extension Disengaging Handle Pin.22736983Needle Guard Pin.22736983Needle Guard Pin.22736983Needle Guard Pin.22736983Needle Guard Pin.22736995Thread Nipper (upper) Dise for 59778.30127019Feed Cam Driving Worm Wheel Pin.30127019Stop Cam Pin.30216980Knife Holder Connection Rivet for 6212444486976Arm Oil Tube for intermediate bearing.*4449	2052	6992	
2107 6980 Face Plate Thread Guard for 59712 2269 6994 Button Clamp Locking Device Latch Shaft Crank Pin 2269 6994 Pulley (loose) Bushing Position Pin for 17942 2273 6983 Feed Acress Lever Extension Disengaging Eccentric Pin 2273 6983 Feed Across Lever Extension Disengaging Handle Pin 2273 6983 Needle Guard Pin	2058	6989	
2269 6994 Button Clamp Locking Device Latch Shaft Crank Pin. 2269 6994 Pulley (loose) Bushing Position Pin for 17942. 2273 6983 Feed Acress Lever Extension Disengaging Eccentric Pin. 2273 6983 Feed Across Lever Extension Disengaging Handle Pin. 2273 6983 Needle Guard Pin. 2273 6983 Needle Guard Pin. 2273 6983 Needle Guard Pin. 2274 6995 Thread Nipper (upper) Dise for 59778. 3012 7019 Feed Cam Driving Worm Wheel Pin. 3021 6980 Cloth Plate Guide Block (right) Rivet for 62105 and 62182. 3021 6980 Knife Holder Connection Rivet for 62124 4448 6976 Arm Oil Tube for intermediate bearing. *4449 — " Shaft (horizontal) Bushing (front) for 62295. 4822 7007 Wrench for 1528 and 1547 (Accessories) 4879 7025 Motor Treadle Chain Connection Link for 46616. 4879 7025 Starting Treadle Chain Connecting Link for 46616. 4881 7219 Motor Treadle Shaft 4882 7025 Motor Treadle Shaft	2102	6995	
Shaft Crank Pin. 2269 6094 Pulley (loose) Bushing Position Pin for 17942. 2273 6983 Feed Acress Lever Extension Disengaging Eccentric Pin. 2273 6983 Feed Across Lever Extension Disengaging Handle Pin. 2273 6983 Needle Guard Pin. 2273 6983 Needle Guard Pin. 2273 6983 Needle Guard Pin. 2921 6995 Thread Nipper (upper) Dise for 59778. 3012 7019 Feed Cam Driving Worm Wheel Pin. 3021 6980 Cloth Plate Guide Block (right) Rivet for 62105 and 62182. 3021 6980 Knife Holder Connection Rivet for 62124 4448 6976 Arm Oil Tube for intermediate bearing. *4449 — " Shaft (horizontal) Bushing (front) for 62295. 4822 7007 Wrench for 1528 and 1547 (Accessories) 4879 7025 Motor Treadle Chain Connection Link for 46616. 4870 7025 Starting Treadle Chain Connecting Link for 46616. 4881 7219 Motor Treadle Chain Connecting Link for 46616. 4881 7219 Motor Treadle Shaft. 4882 7025	2107	6980	
2269 6094 Pulley (loose) Bushing Position Pin for 17942	2269	6994	
17942. 2273 6983 Feed Acress Lever Extension Disengaging Eccentric Pin. 2273 6983 Feed Across Lever Extension Disengaging Handle Pin. 2273 6983 Needle Guard Pin. 2273 6983 Needle Guard Pin. 2921 6995 Thread Nipper (upper) Dise for 59778. 3012 7019 Feed Cam Driving Worm Wheel Pin. 3021 6980 Cloth Plate Guide Block (right) Rivet for 3021 6980 Knife Holder Connection Rivet for 62124 4448 6976 Arm Oil Tube for intermediate bearing. *4449 — " Shaft (horizontal) Bushing (front) for 62295. 4822 7007 Wrench for 1528 and 1547 (Accessories) 4879 7025 Motor Treadle Chain Connection Link for 46616. 4870 7025 Starting Treadle Chain Connecting Link for 46616. 4881 7219 Motor Treadle Chain Connecting Link for 46616. 4881 7219 Motor Treadle Shaft. 4882 7025 Motor Treadle Shaft. 4882 7025 Motor Treadle Shaft. 4883 7025 Motor Treadle Shaft.			Shaft Crank Pin
2273 6983 Feed Acress Lever Extension Disengaging Eccentric Pin. 2273 6983 Feed Across Lever Extension Disengaging Handle Pin. 2273 6983 Needle Guard Pin. 2921 6995 Thread Nipper (upper) Dise for 59778. 3012 7019 Feed Cam Driving Worm Wheel Pin. 3021 6980 Cloth Plate Guide Block (right) Rivet for 62105 and 62182. 3021 6980 Knife Holder Connection Rivet for 62124 4448 6976 Arm Oil Tube for intermediate bearing. *4449 — " Shaft (horizontal) Bushing (front) for 62295. 4822 7007 Wrench for 1528 and 1547 (Accessories) 4879 7025 Motor Treadle Chain Connection Link for 46616. 4870 7025 Starting Treadle Chain Connecting Link for 46616. 4881 7219 Motor Treadle Chain Connecting Link for 46616. 4881 7219 Motor Treadle Shaft. 4882 7025 Motor Treadle Shaft. 4882 7025 Motor Treadle Shaft. 4883 7025 Motor Treadle Shaft. 4883 7025 Motor Treadle Shaft. 4883	2269	6994	
Eccentric Pin. 2273 6983 Feed Across Lever Extension Disengaging Handle Pin. 2273 6983 Needle Guard Pin. 2921 6995 Thread Nipper (upper) Dise for 59778 3012 7019 Feed Cam Driving Worm Wheel Pin. 3012 7019 Stop Cam Pin. 3021 6980 Cloth Plate Guide Block (right) Rivet for 62105 and 62182. 3021 6980 3021 6980 Knife Holder Connection Rivet for 62124 4448 6976 Arm Oil Tube for intermediate bearing. *4449 — "Shaft (horizontal) Bushing (front) for 62295			
2273 6983 Feed Across Lever Extension Disengaging Handle Pin	2273	6983	
Handle Pin			
2273 6983 Needle Guard Pin	2273	6983	Feed Across Lever Extension Disengaging
29216095Thread Nipper (upper) Disc for 5977830127019Feed Cam Driving Worm Wheel Pin30127019Stop Cam Pin30216980Cloth Plate Guide Block (right) Rivet for 62105 and 6218230216980Knife Holder Connection Rivet for 6212444486976Arm Oil Tube for intermediate bearing*4449			
3012 7019 Feed Cam Driving Worm Wheel Pin 3012 7019 Stop Cam Pin	2273		Needle Guard Pin
3012 7019 Stop Cam Pin. 3021 6980 Cloth Plate Guide Block (right) Rivet for 3021 6980 Knife Holder Connection Rivet for 62124 4448 6976 Arm Oil Tube for intermediate bearing. *4449 — "Shaft (horizontal) Bushing (front) for 62295. 4822 7007 Wrench for 1528 and 1547 (Accessories). 4879 7025 Motor Treadle Chain Connection Link for 46616. 4879 7025 Starting Treadle Chain Connecting Link for 46616. 4881 7219 Motor Treadle. 4881 7219 Motor Treadle. 4882 7025 Motor Treadle Shaft. 4883 7025 Starting Treadle Shaft. 4883 7025 Starting Treadle Shaft. 4883 7025 Starting Treadle Spring. 4883 7025 Starting Treadle Spring. 4883 7025 Starting Treadle Spring. 5670 — Presser Bar Lifting Lever Chain, length 26 in. to 35 in., with 56864 and 56865 6037 7023 Thread Nipper (lower) Blade Rivet for			Thread Nipper (upper) Disc for 59778
3021 6980 Cloth Plate Guide Block (right) Rivet for 62105 and 62182			Feed Cam Driving Worm Wheel Pin
62105 and 62182. 3021 6980 Knife Holder Connection Rivet for 62124 4448 6976 Arm Oil Tube for intermediate bearing *4449 — " Shaft (horizontal) Bushing (front) for 62295 4822 7007 Wrench for 1528 and 1547 (Accessories) 4879 7025 Motor Treadle Chain Connection Link for 46616 4879 7025 Starting Treadle Chain Connecting Link for 46616 4881 7219 Motor Treadle. 4881 7219 Starting Treadle. 4882 7025 Motor Treadle Shaft. 4883 7025 Starting Treadle Shaft. 4883 7025 Starting Treadle Spring. 5670 — Presser Bar Lifting Lever Chain, length 26 in. to 35 in., with 56864 and 56865 6037 7023 Thread Nipper (lower) Blade Rivet for			Stop Cam Pin.
3021 6980 Knife Holder Connection Rivet for 62124 4448 6976 Arm Oil Tube for intermediate bearing *4449 — "Shaft (horizontal) Bushing (front) for 62295 4822 7007 Wrench for 1528 and 1547 (Accessories) 4879 7025 Motor Treadle Chain Connection Link for 46616 4879 7025 Starting Treadle Chain Connecting Link for 46616 4881 7219 Motor Treadle. 4881 7219 Starting Treadle. 4882 7025 Motor Treadle Shaft. 4883 7025 Starting Treadle Shaft. 4883 7025 Starting Treadle Spring. 5670 — Presser Bar Lifting Lever Chain, length 26 in. to 35 in., with 56864 and 56865 6037 7023 Thread Nipper (lower) Blade Rivet for	3021	6980	
4448 6976 Arm Oil Tube for intermediate bearing *4449 "Shaft (horizontal) Bushing (front) for 62295 Bushing (front) 4822 7007 Wrench for 1528 and 1547 (Accessories) 4879 7025 Motor Treadle Chain Connection Link for 46616 4879 7025 Starting Treadle Chain Connecting Link for 46616 4881 7219 Motor Treadle. 4881 7219 Motor Treadle. 4882 7025 Motor Treadle. 4883 7219 Starting Treadle. 4883 7025 Motor Treadle Shaft. 4883 7025 Starting Treadle Shaft. 4883 7025 Starting Treadle Spring. 4883 7025 Starting Treadle Spring. 4883 7025 Starting Treadle Spring. 5670 — Presser Bar Lifting Lever Chain, length 26 in. to 35 in., with 56864 and 56865 6037 7023 Thread Nipper (lower) Blade Rivet for			
 *4449 — "Shaft (horizontal) Bushing (front) for 62295			
for 62295 4822 7007 Wrench for 1528 and 1547 (Accessories) 4879 7025 Motor Treadle Chain Connection Link for 46616 4879 7025 Starting Treadle Chain Connecting Link for 46616 Nos. 4881 TO 4883 FOR 46616 4881 7219 Motor Treadle 4881 7219 Starting Treadle 4882 7025 Motor Treadle Shaft 4882 7025 Starting Treadle Shaft 4883 7025 Motor Treadle Shaft 4883 7025 Starting Treadle Shaft 4883 7025 Starting Treadle Shaft 4883 7025 Starting Treadle Spring 4883 7025 Starting Treadle Spring 4883 7025 Starting Treadle Spring 4883 7025 Thread Lifting Lever Chain, length 26 in. to 35 in., with 56864 and 56865 6037 7023 Thread Nipper (lower) Blade Rivet for		6976	
4822 7007 Wrench for 1528 and 1547 (Accessories) 4879 7025 Motor Treadle Chain Connection Link for 46616 4879 7025 Starting Treadle Chain Connecting Link for 46616 4879 7025 Starting Treadle Chain Connecting Link for 46616 4881 7025 Starting Treadle Chain Connecting Link for 46616 4881 7219 Motor Treadle	*4449		
4879 7025 Motor Treadle Chain Connection Link for 46616			
for 46616 4879 7025 Starting Treadle Chain Connecting Link for 46616 Nos. 4881 TO 4883 FOR 46616 4881 7219 Motor Treadle 4882 7025 Motor Treadle Shaft 4882 7025 Starting Treadle Shaft 4883 7025 Motor Treadle Spring 4883 7025 Starting Treadle Spring 4883 7025 Starting Treadle Spring 5670 — Presser Bar Lifting Lever Chain, length 26 in. to 35 in., with 56864 and 56865 6037 7023 Thread Nipper (lower) Blade Rivet for		• •• •• •	
4879 7025 Starting Treadle Chain Connecting Link for 46616	4879	7025	Motor Treadle Chain Connection Link
for 46616	w=0	7095	Starting Treadle Chain Connecting Link
Nos. 4881 TO 4883 FOR 4661648817219Motor Treadle48817219Starting Treadle48827025Motor Treadle Shaft48827025Starting Treadle Shaft48837025Motor Treadle Spring48837025Starting Treadle Spring5670—Presser Bar Lifting Lever Chain, length 26 in. to 35 in., with 56864 and 5686560377023Thread Nipper (lower) Blade Rivet for	4910	7025	
48817219Motor Treadle.48817219Starting Treadle48827025Motor Treadle Shaft.48827025Starting Treadle Shaft.48837025Motor Treadle Spring.48837025Starting Treadle Spring.5670—Presser Bar Lifting Lever Chain, length 26 in. to 35 in., with 56864 and 5686560377023Thread Nipper (lower) Blade Rivet for			
48817219Starting Treadle.48827025Motor Treadle Shaft.48827025Starting Treadle Shaft.48837025Motor Treadle Spring.48837025Starting Treadle Spring.5670—Presser Bar Lifting Lever Chain, length 26 in. to 35 in., with 56864 and 5686560377023Thread Nipper (lower) Blade Rivet for			
48827025Motor Treadle Shaft48827025Starting Treadle Shaft48837025Motor Treadle Spring48837025Starting Treadle Spring5670—Presser Bar Lifting Lever Chain, length 26 in. to 35 in., with 56864 and 5686560377023Thread Nipper (lower) Blade Rivet for	4881	7219	Motor Treadle
48827025Starting Treadle Shaft48837025Motor Treadle Spring48837025Starting Treadle Spring5670—Presser Bar Lifting Lever Chain, length 26 in. to 35 in., with 56864 and 5686560377023Thread Nipper (lower) Blade Rivet for	4881	7219	
48837025Motor Treadle Spring.48837025Starting Treadle Spring.5670—Presser Bar Lifting Lever Chain, length 26 in. to 35 in., with 56864 and 5686560377023Thread Nipper (lower) Blade Rivet for	4882	2 7025	
48837025Starting Treadle Spring5670—Presser Bar Lifting Lever Chain, length 26 in. to 35 in., with 56864 and 5686560377023Thread Nipper (lower) Blade Rivet for	4882		
5670—Presser Bar Lifting Lever Chain, length 26 in. to 35 in., with 56864 and 56865 6037 702360377023Thread Nipper (lower) Blade Rivet for	4883		
26 in. to 35 in., with 56864 and 56865 6037 7023 Thread Nipper (lower) Blade Rivet for			
6037 7023 Thread Nipper (lower) Blade Rivet for	3670) ——	
$124614\ldots$	6037	7 7023	
			124614

45

NO.	PLATE	
6439		Starting Lever Chain, length 36 in. to 45 in., with 56864 and 56865
8414	6989	Presser Bar Spring.
8554	7019	Thread Nipper (lower) Driving Arm Pin.
8554	7019	" " Lever Pin
8589	7019	Feed Regulator Bracket Dowel Pin
8734	7015	Knife Bar Retaining Spring
9311	7017	Button Clamp Spring Steady Pin for 39238
		and 39239
9525	6983	Feed Across Lever Extension Position Arm Support Screw Washer
		Nos. 9543 to 9545 for 59712
9543	6980	Face Plate Thread Nipper Disc
9544	6980	"""""Cover
9545	6980	" " " Spring
10106	7019	Needle Bar Thread Retainer Disc (outside)
		for 124605
10107	7019	Needle Bar Thread Retainer Disc Spring
10145	c	for 124605
10145	6995	Tension Thread Guide
10875	7007	Wrench for 1518, 1520, 1649, 1650 and 1662 (Accessories)
11831	7007	Screw Driver, large (Accessories)
12162	6995	Thread Nipper (upper) Disc Guide Pin
13538	6995	" " " Stud Position Pin
10000	0000	for 59776
13539	6995	Thread Nipper (upper) Stud Roller for
		59777
13540	6995	Thread Nipper (upper) Stud Roller Pin
		for 59777
13915	6995	Tension Spring Bushing
14017	6985	Feed Across Regulator Link Screw Stud
		Nut Washer
14017	6985	Feed Regulator Roller and Screw Stud Nut
		Washer for 1953
15261	7009	Protector Rod Collar with 237F, for 63753
15261	7009	" " Spring Collar with 237F, for
		63753
16532	6976	Arm Dowel Pin
17703	6981	" Shaft (horizontal) Bushing (back)
17710	6978	Button Clamp Arm Hinge Plate
17713	6978	Pressure Spring Bracket
17714	6978	Guide Block
		for 63927
		Nos. 17717 to 17719 for 63928
17717	6979	Button Clamp Spreader Lever

46

NO.	PLATE	NAME
17718	6979	Button Clamp Spreader Lever Locking
11/10	0010	Thumb Screw Washer
17719	7019	Button Clamp Spreader Spring
17720	6979	" " Steady Pin for
11120	0010	39248
17723	6979	Button Clamp Stud for 39238 and 39239
17728	6982	Feed Across Knuckle Joint Connection
	. 6982	" " Lever Ball Stud
*17732	. 0002	" Regulator Bracket Cap for 62117
17733	6982	" Across Lever Socket Bearing
17734	6982	" " " " Block
1	0002	(two pieces)
17738	6982	Feed Across Regulator Adjusting Stud
	0002	Nut Washer
17739	6982	Feed Across Regulator Adjusting Stud
11100	0002	Sleeve
17741	6985	Feed Across Regulator Link Stud for
	0000	62118
17742	6984	Feed Regulator with 1953
17743	6987	" " Post for 62123
17744	6987	" " Hinge Stud
17745	6987	" " Swivel
17797	6977	" Cam Driving Worm Wheel with 453c
17806	7023	" Plate Position Stud for 62123
17841	6992	Presser Bar Collar with two 196F
17842	6992	" Guide Bracket with 453c
17843	6981	" " Lifting Lever, obsolete
17845	6984	""" Rod
17846		"""""Chain
17848	6977	Pulley (loose) Bushing for 17955
17853	6 994	Starting Lever for 62186
17854	6994	Stop Cam for 17955
17855	6994	" " Interlocking Rod for 62159
17859	6977	""""Case Socket
		Joint for 62186
17861	6994	Stop Cam Interlocking Rod Case Stop
		Stud for 62186
17862	6994	Stop Cam Interlocking Rod Case Stop
		Stud Spring for 62186
17863	6994	Stop Cam Interlocking Rod Spring for
		62159
17864	6994	Stop Cam Interlocking Rod Stop for 62159
17872	6994	Trip Lever for 62186
17873	6994	" " Spring for 62186
17874	6987	Tripping Point for 124644, 124645, 124668,
		124671, 124688 and 124690
17876	7005	Treadle with 443c, for 17884
1,010	1000	

NO. PLATE

NAME

Nos. 17877 to 17879 for 17880

17877 17878 17879 17880	7005 7005 7005 7005	Treadle Pitman Rod (lower)
		17877 to 17879 Nos. 17881 to 17883 for 17884
17881	7006	Turnelly 6th off
17882	7006	Treadle Shaft
17883	7000	" Stand
17884	1000	Treadle complete for 17885, Nos. 17876,
11		17881 to 17883 and two wood screws
		1 in. No. 10
17885		Starting Lever and Foot Lifter Treadle and
		Pitman complete, Nos. 17880 and 17884
17886	6984	Starting Lever Pitman
17892	7005	Table Belt Guide Bracket with two 153E,
		for 39221
17893	7005	Table Belt Guide Pulley for 39221
17896	7006	""""Shaft Plug for
		39219 and 39220
17905	7007	Wrench for 1176, 1178, 1654, 1655, 1676
		and 1681 (Accessories)
17915	6990	Knife Bar Connection Slide Block for
		17917
17916	6990	Knife Bar Connection Slide Block Stud
17917		for 17917.
17917		Knife Bar Connection Slide Block 17915
17941	6977	with 17916, for 62126 Pulley (locse) 27g in. diam., for 17955
17942	6977	" (tight) 27% in. diam., with 2269, for
		17955
17955		Pulleys complete, Nos. 1202d, 1206c, 17848,
		17854, 17941 and 17942
18368	6987	Feed Plate Carrier Bar Plate for 62123
18384	7019	" Cam Pin
18415	6987	" " Driving Worm with 1441c and
,		
18419		Cylinder Base Plate with two 453c, for
		18424
18420	7006	Cylinder Base Plate Hinge Connection for
10140	1000	18424.
18423	7006	Cylinder Base Plate Hinge Connection
10729	1000	Hinge Pin for 18424

From the library of: Superior Sewing Machine & Supply LLC

NO.	PLATE	NAME
18424	7005	Cylinder Base Plate (hinged) complete,
		Nos. 18419, two each 18420, 18423, three
		wood screws 1¼ in. No. 12 and four
		134d (Accessories)
*18445	6989	Feed Plate Carrier Bar for 62123
18498	6975	Belt Cover
21828	6976	Stop Cam Interlocking Rod Case Bracket
		Dowel Pin
25086	7025	Wrench for 25285
25127	7006	Belt Hook for 46645
25200	7007	Wrench for 1527 (Accessories)
25285	—	Stand (iron work) complete, for Electric
		Motor, Nos. 25086, 46618, 46667, two
		each 780E, 46522 and four 748E
26026	7007	Screw Driver, small (Accessories)
26770	6980	Cloth Plate Stop Rivet for 62105 and 62182
27623	2836	Thread Unwinder Spool Pin for 41527
27662	7007	Wrench for 1254 and 1508 (Accessories).
27739	2836	Thread Unwinder Thread Cone (wood) for 41529
27940	2836	Thread Unwinder Spool Stand with 453c,
		for 41529
34418	6991	Looper Washer for 62298 and 124666
36565	7007	Oiler (copper plated) with 36566 (Acces-
		sories)
36566	7007	Oiler Spout, 9 in. long, with 120117, for
		36565
39203	6992	Needle Bar Connecting Link
		Nos. 39218 to 39220 for 39221
39218	7005	Table Belt Guide with two 168E
39219	7005	" " " Pulley Shaft (long) with
		17896
39220	7005	Table Belt Guide Pulley Shaft (short) with 17896
39221		Table Belt Guide complete, Nos. 17892,
09221		39219, 39220, two each 17893, 39218 and
		three wood screws $1\frac{1}{4}$ in. No. 12
39222	6977	Belt Shifter for 62159
39223	6976	" " Clamp for 62159
39238	7017	Button Clamp (left) with 9311 and 17723, for 63928
39239	7017	Button Clamp (right) with 9311 and 17723,
50-00		for 63928
39241	6978	Button Clamp Pressure Spring
39242	6978	" " Spreader for 63928
		•

NO.	PLATE	NAME
		Nos. 39244 to 39248 for 63928
39244	7017	Button Clamp Spring (left) for flat buttons
39245	7017	" " (right) for flat but- tons
39246	6978	Button Clamp Spring (left) for stud back 'buttons
39247	6978	Button Clamp Spring (right) for stud back buttons
39248	6979	Button Clamp Stop with two 17720
39343	6981	Stop Cam Interlocking Rod Case Spring
		(flat) for 62137
39344	6994	Stop Cam Interlocking Rod Case Spring Bracket with 430c and 1520E, for 62137
39452	6979	Thread Wiper Body
39453	6979	" " " Finger
39455	6979	« « « Wiro
39456	6979	" " " Clamp
39489	7008	Protector Arm with 39490, for 63753
39490		" Blade for 39489
		Nos. 39491 to 39494 for 63753
39491	7008	Protector Bracket with two each 426c and
39492	7009	448c Protector Crank with 160c
39493	7009	" " Bracket with 1120c and
00100	1000	two 454c
39494	7008	Protector Rod
39495	7009	" " Connection for 39498
39496	7008	" " Sleeve for 63753
39497	7009	" " Spring for 63753
39498		Protector (front of needle) complete, Nos.
		39495, 63753 and two each 176p and 50351p
41514	2836	Thread Unwinder Spool Weight, 4 in. diam., with 41515, for 41529
41515	7006	Thread Unwinder Spool Weight Centre Pin for 41514
41526	2836	Thread Unwinder Spool Rest for 60701
41527		" " " 60701 with
		27623, for 41529
41529	2836	Thread Unwinder complete for 60773,
		Nos. 27739, 27940, 41514, 41527, 41630,
		41640 and three wood screws 1 in. No. 12
41569	7006	Thread Unwinder Thread Guard Eyelet for 41630
41630	2836	Thread Unwinder Thread Guard with 208E and 41569, for 41529

NO.	PLATE	
41635	7006	Thread Unwinder Thread Guide Bracket with 175D, for 60772
		Nos. 41637 to 41639 for 41640
41637	2836	Thread Unwinder Thread Guard Rod (lower)
41638	2836	Thread Unwinder Thread Guard Rod (upper)
41639	2836	Thread Unwinder Thread Guard Rod
41640		Coupling with two 456c Thread Unwinder Thread Guard Rod
		complete, 30 in. long, for 41529, Nos? 41637 to 41639
42336	6995	Tension Spring
42348	7019	Needle Bar Thread Retainer Disc (inside) for 124605
42808	6979	Thread Take-up Roller for 124626
46522	7219	Leg for 25285
46614	7219	Motor Treadle Bracket (left) for 46616
46614	7219	Starting Treadle Bracket (left) for 46616
46615	7219	Motor Treadle Bracket (right) for 46616
46615	7219	Starting Treadle Bracket (right) for 46616
46616	7219	Motor Treadle complete for 46618, Nos. 4879, 4881 to 4883, 46614 and 46615
46616	7219	Starting Treadle complete for 40618, Nos. 4879, 4881 to 4883, 46614 and 46615
46617	7219	Treadle Support for 46618
46618		" " 46617 with two 46616 and
		four 1177E, for 25285
46645		Belt, size 1/4 in., length 451/2 in., with 25127, for 25285
46667	7219	Brace for 25285
50148c	6995	Tension Screw Stud
50150c	6991	Feed Across Lever Extension Hinge Pin Set Screw for 59713
50150c	6991	Looper Driving Shaft Coupling Set Screw for 59746
50150c	6991	Looper Set Screw for 59749
50150c	6991	" Shaft Coupling Set Screw for 59746
50150c		Thread Nipper (upper) Cam Set Screw for 59774
50237ĸ	6979	Button Clamp Spreader Lever Hinge Screw for 63928
50306d	6087	Feed Plate Carrier Bar Pivot Block Screw
50324E		" Across Regulator Link Screw Stud
50333c		Arm Shaft (horizontal) Bushing (back)
000000	0000	Adjusting Screw

51

NO.	PLATE	NAME
50351d	7009	Protector Bracket Screw for 39498
50372d	7015	Stop Cam Interlocking Rod Case Bracket Serew
51812	6993	Needle Guard Shaft Crank Roller and Stud for 59762 and 124602
51814	6983	Feed Across Lever Extension Guiding Roller and Screw Stud for 59715
52045	6992	Looper Driving, Shaft Bushing Packing (cotton)
52598	7009	Protector Crank Hinge Stud for 63753
55300	6985	Feed Across Lever Plate Steady Pin for
٩		62123
56015	6976	Arm Oil Tube for oiling 59705 and 59706
56549	<u> </u>	Thread Controller Stud Collar Pin for 124610
56864	7025	Chain Hook (large) for 5670 and 6439
56865	7006	" (small) for 5670 and 6439
59702	6975	Arm Shaft (horizontal)
59703	6976	""Gear with two
		1036c
59704	6976	Arm Shaft (upright)
59705	6976	" " Bushing (lower)
59706	6976	""""(upper)
59707	6976	" " " Gear (lower) with two
		1253c
59707	6976	Looper Driving Shaft Gear with two 1253c
59708	6976	Arm Shaft (upright) Gear (upper) with two 1253c
59710	6979	Button Clamp Lifter
59711	6981	Face Plate for 59712
59712		Face Plate complete, Nos. 2080, 9544, 9545, 59711 and two each 2290, 2107 and 9543
59713	6984	Feed Across Lever with 1185c and 50150c, for 59714
59714		Feed Across Lever complete, Nos. 59713, 59715 and 59721
59715	6983	Feed Across Lever Extension with 1952 and 51814, for 59714
59716	6983	Feed Across Lever Extension Disengaging Eccentric
59717	6983	Feed Across Lever Extension Disengaging Eccentric Connection
59718	6983	Feed Across Lever Extension Disengaging Eccentric Connection Spring
59719	6983	Feed Across Lever Extension Disengaging Eccentric Shaft

NO.	PLATE	NAME
59720	6983	Feed Across Lever Extension Disengaging Handle
59721	6983	Feed Across Lever Extension Hinge Pin
57721	0000	for 59714
59722	6984	Feed Across Lever Extension Position Arm
		for 114-5, 114-6 and 114-8 Machines and obsolete for 114-7 Machine
59723	6983	Feed Across Lever Extension Position
00120	0000	Arm Support
59724	6987	Feed Across Lever Hinge Stud
59728	6989	" Cam Shaft
59730	6987	" Plate Carrier Bar Pivot Block
59731	6990	Knife
59734	6990	"Bar Driving Lever with 223r and 59735
59735	6990	Knife Bar Driving Lever Lock Stud for
001.00	0000	59734
59739	6990	Knife Holder Cap Stud for 62129
59739	6990	" " Stud for 62128
*59742		Looper Collar for 59749
59743	6991	" Driving Shaft
59745	6991	" " Collar with two 465c
59745	6991	" Shaft Collar with two 465c
59746	6991	" Driving Shaft Coupling with two
		50150c
59746	6991	Looper Shaft Coupling with two 50150c
59747	6992	" Driving Shaft Gear Cover
59748	6991	" " Universal Joint
59749	6989	"Shaft with 50150c and 59742
59750	6991	iscentic with two 024C, for
		114-7 and 114-8 Machines
*59752		Looper Shaft Ball Connection Cap for 62132
*59752		Looper Shaft Eccentric Connection Cap
		for 62132
59756	6989	Needle Bar with 1072F, for 114-7 and 114-8 Machines
59757	6992	Needle Bar Crank Wheel with 448c and
		1293c
59758	6993	Needle Guard for 114-7 and 114-8 Machines, obsolete
59759	6993	Needle Guard Cam with two 465c, for
		114-7 and 114-8 Machines
59760	6989	Needle Guard Shaft
59761	6993	" " Collar with two 465c
59762	6993	" " " Crank with 51812 and
		two 465c, for 114-7 and 114-8 Machines

5

NO.	PLATE	NAME
59763	6993	Needle Guard Shaft End Bearing
59764	6989	""""Bracket
59765	6993	" " Spring
59766	6993	" " " Collar with
		624c
59769	6977	Stop Cam Interlocking Rod Case Bracket
		for 62186
59771	6994	Stop Cam Interlocking Rod Case Wearing Block for 62136
59773	6995	Thread Nipper (upper) Body for 59778
59774	6995	"""Cam with two
		50150c
59775	6995	Thread Nipper (upper) Eyelet for 59778
59776	6995	" " Stud with 13538,
		for 59777
59777		Thread Nipper (upper) Stud complete for
		59778, Nos. 13539, 13540 and 59776
59778		Thread Nipper (upper) complete, Nos. 1527D, 1743D, 2026, 59773, 59775, 59777,
		15270, 17430 , 2020 , 59775 , 59775 , 59777 , 62169 and two 2921
50505	0070	02109 and two 2921
59787	6979	Thread Wiper Body Support Throat Plate Thread Retainer for 114-7
59790	7024	and 114-8 Machines
59795	6977	Belt Cover Bracket with 184E and 59796.
59796	7019	" " Stud for 59795
59797 59797	7005	Button Tray with two wood screws 1¼ in.
	1000	No. 14 (Accessories)
59799	7024	Throat Plate Needle Guard for 114-7 and
		114-8 Machines
*60701		Thread Unwinder Spool Rest 41526 with
		155c and 1149c, for 41527
60771	7006	Thread Unwinder Thread Guide for 60772
60772		" " " " 60771 with
		41635, for 60773
60773		Thread Unwinder with Thread Guide
		complete, for one large spool or one large
		cone of thread, Nos. 41529 and 60772
*62101		Cloth Plate for 62105
	Nos.	62102 TO 62104 FOR 62105 AND 62182
62102	6980	Cloth Plate Guide Block (left)
62103	6980	" " " (right)
62104	6980	" " Stop
62105	6975	Cloth Plate complete for 114-7 and 114-8
		Machines, Nos. 742F, 1547D, 26770,
		62101 to 62104 and two 3021
62108	6981	Cylinder End Cover for 62184

NO.	PLATE	NAME
		Nos. 62111 to 62113 for 62184
62111	6980	Cylinder End Cover Bracket Hinge Pin
62112	6980	" " " Hinge
62112	6980	1111ige
		opring
62114	6980 0080	" Top Cover Feed Across Connection Adjusting Stud
62115	6982	reed Across Connection Adjusting Stud
62116	6982	Knuckle Joint
62117	6984	" Regulator Bracket with 17732 and three 160D
62118	6985	Feed Across Lever Plate with 17741, for 62123
62119	6985	Feed Across Lever Plate Cover for 62123.
62120	6984	" " Regulator
62121	6985	""" Link
62123		Feed Plate Carrier Bar 18445 with 934D,
		1094ғ, 1195е, 17743, 18368, 62118,
		62119, two 55300 and four 17806
62124	6975	Knife Bar with 62130 and two 3021
62125	6990	Oap
62126	6990	
62127	6990	Guide
62128	6990	" Holder with 59739
62129	6990	" " Cap with 59739
62130	6990	" Connection for 62124
62131	6991	Looper Driving Shaft Bushing
62132	6991	" Shaft Ball Connection with 59752
62132	6991	and two 171E, for 114-5 and 114-6 Machines Looper Shaft Eccentric Connection with 59752 and two 171E, for 114-7 and 114-8 Machines
62133	6991	Looper Shaft Ball Connection Stud (eccen- tric) for 114-5 and 114-6 Machines
62133	6991	Looper Shaft Eccentric Connection Stud (eccentric) for 114-7 and 114-8 Machines
62134	6991	Looper Shaft Slide Block
62135	6991	""""Cap
62136	6977	Stop Cam Interlocking Rod Case with
		59771 and two 193D, for 62159
62137	<u> </u>	Stop Cam Interlocking Rod Case Bracket 62186 with 39343, 39344 and two 1186D
62159		Stop Cam Interlocking Rod Case 62136 with 1318p, 17855, 17863, 17864, 39222, 39223, and two 1255p, for 62186
62169	6979	Thread Nipper (upper) Disc Spring for 59778

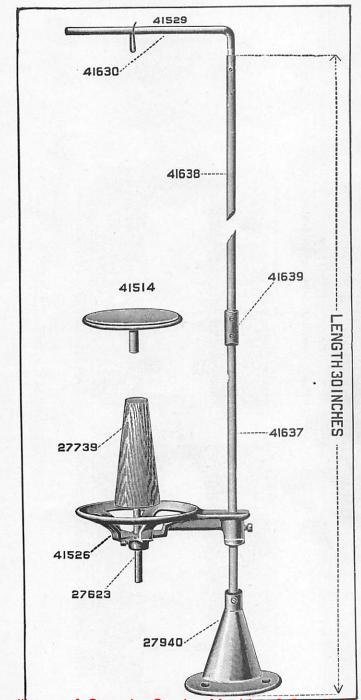
NO.	PLATE	NAME
62171	6979	Thread Take-up Roller Cap for 124626
62172	6979	" " " Pin for 124625
*62177		Cylinder
*62180	<u> </u>	Cloth Plate with 62181, for 62182
*62181		" " Button Tray for 62180
62182	6975	Cloth Plate complete for 114-5 and 114-6 Machines, Nos. 742F, 1547D, 26770, 62102 to 62104, 62180 and two 3021
62183 62184	7020	Cylinder Bottom Cover " End Cover 62108 with 1034b, 62111 to 62113, 62183, 62185 and four 1477b
62185	6980	Cylinder End Cover Bracket for 62184
62186		 Stop Cam Interlocking Rod Case Bracket complete for 62137, Nos. 1182E, 1196c, 1204E, 1254c, 1262c, 1508E, 1662c, 17853, 17859, 17861, 17862, 17872, 17873, 59769, 62159 and two 898D
62192	7015	Knife Bar Retaining Spring Bracket
62197	7015	Looper Shaft Ball with two 624c, for 114-5 and 114-6 Machines
*62295		Arm with 4449, 124606 and two 164E
62297	7023	Feed Plate
62298	7023	Looper with 34418, for 114-5 and 114-6 Machines
62299	7020	Needle Bar with 1072F, for 114-5 and 114-6 Machines
62300	7019	Needle Guard
63753		Protector (front of needle) Nos. 1099F, 39489, 39491 to 39494, 39496, 39497, 52598 and two 15261
63788	7015	Button Clamp Arm Hook for 63927
63927	7017	" " with 17714 and 63788, for 63928
63928	7018	Button Clamp (universal) complete, for 10 to 50 line thin buttons, Nes. 1180, 1181, 1182, 1183, 17717 to 17719, 39238, 39239, 39242, 39244 or 39246, 39245 or 39247, 39248, 50237 κ , 63927 and two each 229 μ and 1175 μ
120117	7025	Oiler Spout Washer (leather) for 36566
124601	7019	Needle Guard Cam with two 465c, for 114-5 and 114-6 Machines
124602	7019	Needle Guard Shaft Crank with 51812 and two 465c, for 114-5 and 114-6 Machines


NO.	PLATE	NAME
124603	7019	Needle Bar Thread Retainer Bracket with
		460c, for 124605
124604	7019	Needle Bar Thread Retainer Thread Guide for 124605
124605	<u> </u>	Needle Bar Thread Retainer complete,
		Nos. 93c, 10106, 10107, 42348, 124603 and 124604
124606	7020	Presser Bar Lifting Lever Bracket for 62295
	:	Nos. 124607 to 124610 for 124611
124607	7023	Thread Controller Spring
124608	7023	" " Collar with 1477F
124609	7023	" " Sleeve
124610	7023	" " Stud with 56549 and
		124631
124611	—	Thread Controller complete, Nos. 124607 to 124610
*124612		Thread Nipper (lower) Blade for 124614
*124613		" " " Carrier with
		124619, for 124614
124614	7023	Thread Nipper (lower) Blade Carrier 124613 with 124612 and two 6037
124615	7023	Thread Nipper (lower) Blade Carrier Hinge Stud for 124627
124616	7020	Thread Nipper (lower) Cam for 124644,
124010	1020	124645, 124688 and 124690
124618	7023	Thread Nipper (lower) Connection Exten-
124619	7023	sion
124019	1023	Thread Nipper (lower) Connection Hinge Stud for 124613
124620	7020	Thread Nipper (lower) Driving Arm
124621	7020	""" " Lever with 237к
124622	7020	"""Guide for
		124644 and 124690
124623	7020	Thread Nipper (lower) Lever Shaft
124624	7025	" " " " Brack-
		et, ocsolete
124625		Thread Take-up Body with 62172, for 124626
124626	7019	Thread Take-up complete, Nos. 337D, 42808, 62171 and 124625
124627	7024	Throat Plate with 124615
124628	7024	" " Needle Guard for 114-5 and
		114-6 Machines
124630	7020	Thread Nipper (lower) Lever Guide for 124645 and 124688
*124631		Thread Controller Stud Collar for 124610

NO.	PLATE	NAME
124644	7021	Feed Cam with two 1192c, three each 190b,
		17874, 124616, 124622 and twelve 335j, for 114-5 Machine
124645	7021	Feed Cam with two each 190D, 1192c,
		17874, 124616, 124630 and ten 335 <i>j</i> , for 114-6 Machine
124653	7020	Thread Nipper (lower) Connection
124666	7023	Looper with 34418 and 124675, for 114-7
124000	1020	and 114-8 Machines
124668		Feed Cam with two 1192c, three each 190p,
		17874, 124669, 124670 and twelve 3351,
		for 114-7 Machine, obsolete
124669	7025	Thread Nipper (lower) Cam for 124668 and 124671, obsolete
124670	7025	Thread Nipper (lower) Lever Guide for
		124668, obsolete
124671		Feed Cam with two each 190D, 1192c,
		17874, 124669, 124672 and eight 335 _J ,
		for 114-8 Machine, obsolete, use 124688
124672	7025	Thread Nipper (lower) Lever Guide for
		124671, obsolete
124674	7020	Arm Side Cover
124675	7023	Looper Thread Retaining Pin for 124666
124677	7019	Button Clamp Locking Device Latch with
124678	7020	704J Button Clamp Locking Device Latch Shaft
124078	7020	" " " " " " "
124075	1019	Crank
124680	7019	Button Clamp Locking Device Latch Shaft
121000		Crank Connection
124681	7020	Presser Bar Lifting Lever
*124682	7020	Thread Nipper (lower) Lever Shaft Bracket
124683	7023	Feed Plate for two-hole flat buttons
124688	7022	" Cam with two each 190D, 1192c,
		17874, 124616, 124630 and ten 3355, for 114-8 Machine
124689	7025	Feed Across Lever Extension Position
121000	1020	Arm for 114-7 Machine
124690	7022	Feed Cam with two 1192c, three each 190p,
		17874, 124616, 124622 and twelve 335,
		for 114-7 Machine


58

PLATE 2836-ONE-FOURTH SIZE





From the library of: Superior Sewing Machine & Supply LLC



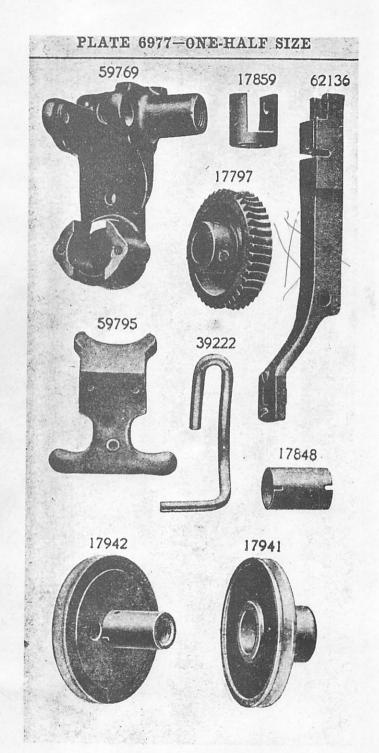





PLATE 6978-FULL SIZE

















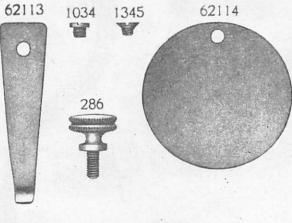


PLATE 6980—FULL SIZE 62102 3021 62103 62104 Image: Constraint of the second state of the second stateo









Same

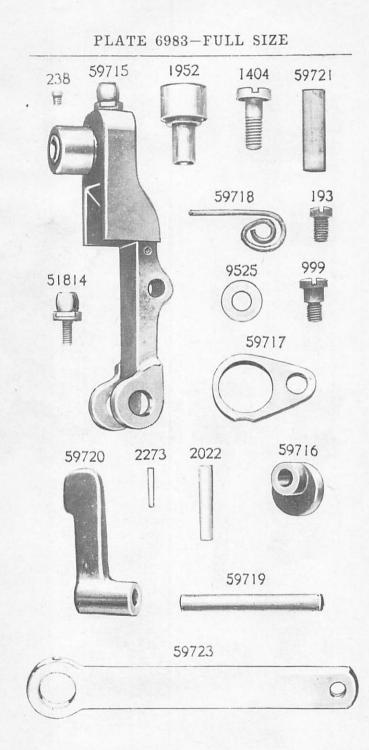













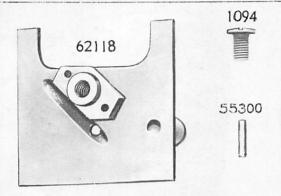
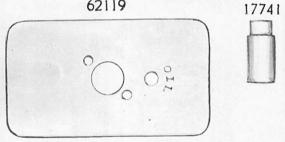


PLATE 6985-FULL SIZE



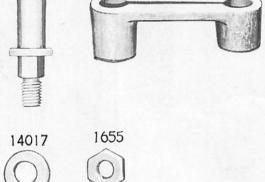
62119




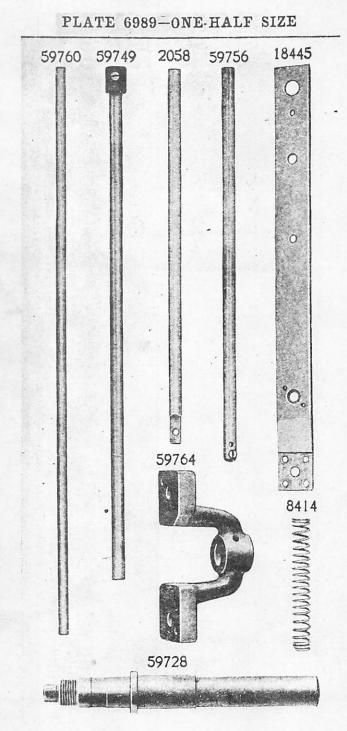
50324



62121




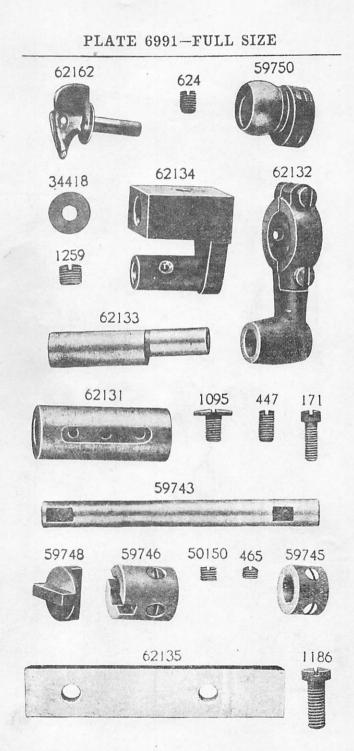






From the library of: Superior Sewing Machine & Supply LLC


PLATE 6990-FULL SIZE













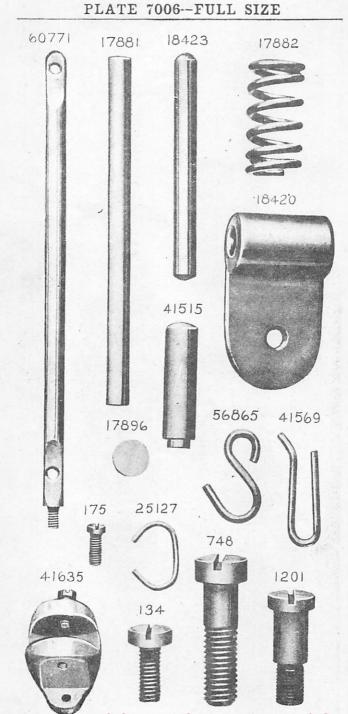


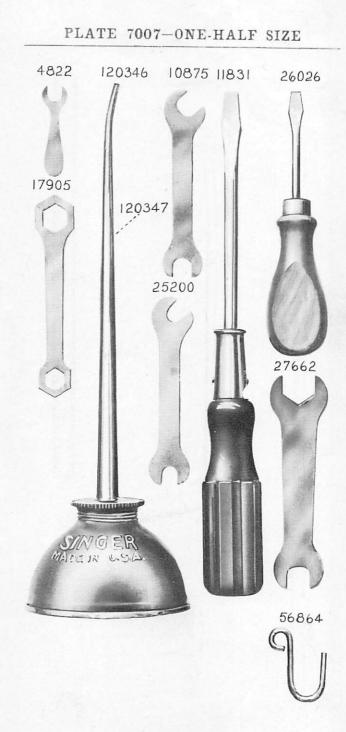














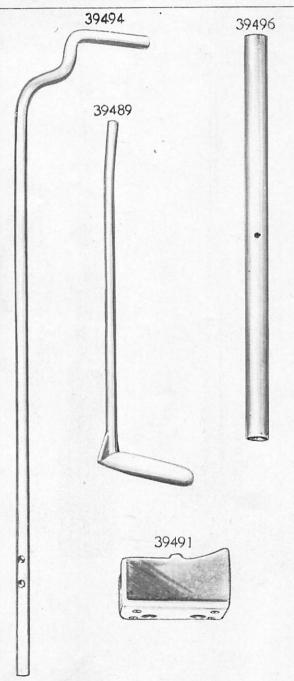





PLATE 7009--FULL SIZE

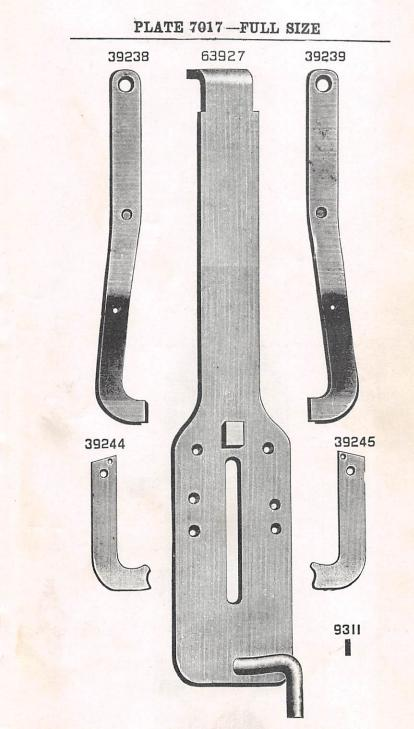






39493

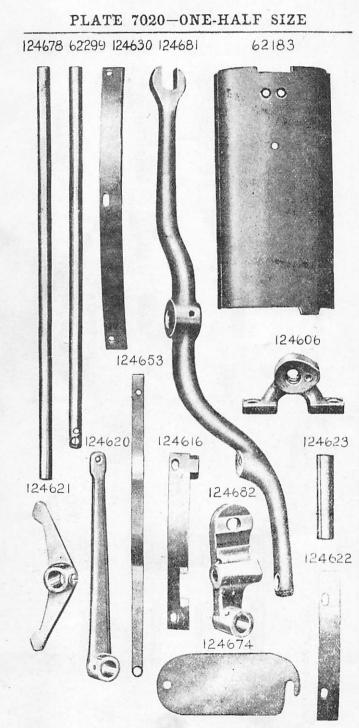





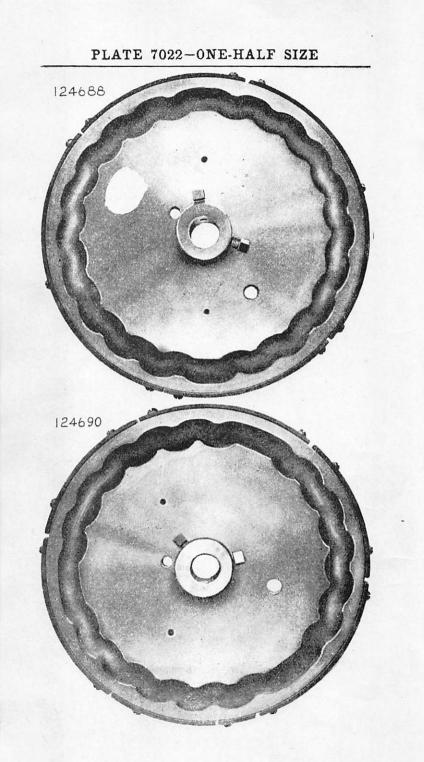












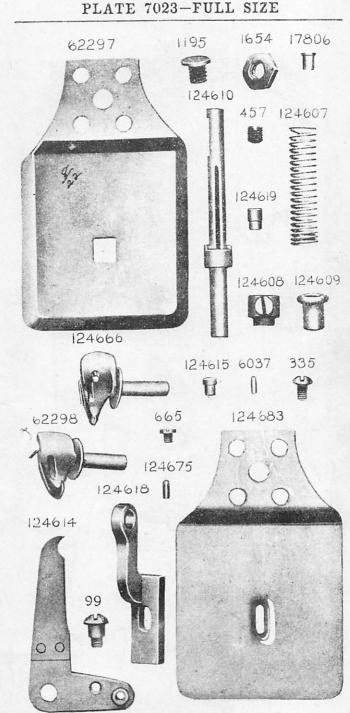


PLATE 7024-FULL SIZE

124627

